



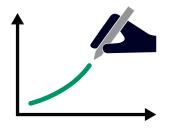
# Microeconomics

This page intentionally left blank

# Practice, Engage, and Assess




- Enhanced eText—The Pearson eText gives students access to their textbook anytime, anywhere. In addition to notetaking, highlighting, and bookmarking, the Pearson eText offers interactive and sharing features. Students actively read and learn, through embedded and auto-graded practice, real-time data-graphs, animations, author videos, and more. Instructors can share comments or highlights, and students can add their own, for a tight community of learners in any class.
- Practice—Algorithmically generated homework and study plan exercises with instant feedback ensure varied and productive practice, helping students improve their understanding and prepare for quizzes and tests.
   Draw-graph exercises encourage students to practice the language of economics.





- **Learning Resources**—Personalized learning aids such as Help Me Solve This problem walkthroughs, Teach Me explanations of the underlying concept, and figure Animations provide on-demand help when students need it most.
- Adaptive Study Plan—Monitors each student's progress and offers a continuously personalized study plan based on his or her own homework, quiz, and test results. Includes unlimited practice exercises and the opportunity to prove mastery through quizzes based on recommended learning objectives.





- **Dynamic Study Modules**—With a focus on key topics, these modules work by continuously assessing student performance and activity in real time and, using data and analytics, provide personalized content to reinforce concepts that target each student's particular strengths and weaknesses.
- **Digital Interactives**—Focused on a single core topic and organized in progressive levels, each interactive immerses students in an assignable and auto-graded activity. Digital Interactives are also engaging lecture tools for traditional, online, and hybrid courses, many incorporating real-time data, data displays, and analysis tools for rich classroom discussions.



# with MyEconLab<sup>®</sup>

- Learning Catalytics—Generates classroom discussion, guides lectures, and promotes peer-to-peer learning with real-time analytics. Students can use any device to interact in the classroom, engage with content, and even draw and share graphs.




- Real-Time Data Analysis Exercises—Using current macro data to help students understand the impact of changes in economic variables, Real-Time Data Analysis Exercises communicate directly with the Federal Reserve Bank of St. Louis's FRED<sup>®</sup> site and update as new data are available.
- **Current News Exercises**—Every week, current microeconomic and macroeconomic news stories, with accompanying exercises, are posted to MyEconLab. Assignable and auto-graded, these multi-part exercises ask students to recognize and apply economic concepts to real-world events.





- **Experiments**—Flexible, easy-to-assign, auto-graded, and available in Single and Multiplayer versions, Experiments in MyEconLab make learning fun and engaging.
- **Reporting Dashboard**—View, analyze, and report learning outcomes clearly and easily. Available via the Gradebook and fully mobile-ready, the Reporting Dashboard presents student performance data at the class, section, and program levels in an accessible, visual manner.





- **LMS Integration**—Link from any LMS platform to access assignments, rosters, and resources, and synchronize MyLab grades with your LMS gradebook. For students, new direct, single sign-on provides access to all the personalized learning MyLab resources that make studying more efficient and effective.
- **Mobile Ready**—Students and instructors can access multimedia resources and complete assessments right at their fingertips, on any mobile device.



## PEARSON

This page intentionally left blank

# Microeconomics

**Sixth Edition** 

R. Glenn Hubbard Columbia University

Anthony Patrick O'Brien

Lehigh University



Boston Columbus Indianapolis New York San Francisco Amsterdam Cape Town Dubai London Madrid Milan Munich Paris Montréal Toronto Delhi Mexico City São Paulo Sydney Hong Kong Seoul Singapore Taipei Tokyo Vice President, Business Publishing: Donna Battista Executive Editor: David Alexander Executive Development Editor: Lena Buonanno Editorial Assistant: Michelle Zeng Vice President, Product Marketing: Maggie Moylan Director of Marketing, Digital Services and Products: Jeanette Koskinas Senior Product Marketing Manager: Alison Haskins Field Marketing Manager: Ramona Elmer Product Marketing Assistant: Jessica Quazza Team Lead, Program Management: Ashley Santora Program Manager: Lindsey Sloan Team Lead, Project Management: Jeff Holcomb Project Manager: Carla Thompson **Operations Specialist:** Carol Melville Creative Director: Blair Brown Art Director: Jon Boylan Vice President, Director of Digital Strategy and Assessment: Paul Gentile Manager of Learning Applications: Paul DeLuca Digital Editor: Denise Clinton Director, Digital Studio: Sacha Laustsen Digital Studio Manager: Diane Lombardo Digital Studio Project Manager: Melissa Honig Digital Studio Project Manager: Robin Lazrus Digital Content Team Lead: Noel Lotz Digital Content Team Lead: Courtney Kamauf Full-Service Project Management and Composition: Cenveo® Publisher Services Interior Designer: Cenveo Publisher Services Cover Designer: Jon Boylan Cover Art: © Oleksiy Mark/Fotolia Printer/Binder: RR Donnelley / Willard Cover Printer: Phoenix Color / Hagerstown

Microsoft and/or its respective suppliers make no representations about the suitability of the information contained in the documents and related graphics published as part of the services for any purpose. All such documents and related graphics are provided "as is" without warranty of any kind. Microsoft and/or its respective suppliers hereby disclaim all warranties and conditions with regard to this information, including all warranties and conditions of merchantability, whether express, implied or statutory, fitness for a particular purpose, title and non-infringement. In no event shall Microsoft and/or its respective suppliers be liable for any special, indirect or consequential damages or any damages whatsoever resulting from loss of use, data or profits, whether in an action of contract, negligence or other tortious action, arising out of or in connection with the use or performance of information available from the services.

The documents and related graphics contained herein could include technical inaccuracies or typographical errors. Changes are periodically added to the information herein. Microsoft and/or its respective suppliers may make improvements and/or changes in the product(s) and/or the program(s) described herein at any time. Partial screen shots may be viewed in full within the software version specified.

Microsoft<sup>®</sup> and Windows<sup>®</sup> are registered trademarks of the Microsoft Corporation in the U.S.A. and other countries. This book is not sponsored or endorsed by or affiliated with the Microsoft Corporation.

FRED ® is a registered trademark and the FRED ® Logo and ST. LOUIS FED are trademarks of the Federal Reserve Bank of St. Louis. http://research.stlouisfed.org/fred2/

Copyright © 2017 by Pearson Education, Inc. or its affiliates. All Rights Reserved. Manufactured in the United States of America. This publication is protected by copyright, and permission should be obtained from the publisher prior to any prohibited reproduction, storage in a retrieval system, or transmission in any form or by any means, electronic, mechanical, photocopying, recording, or otherwise. For information regarding permissions, request forms, and the appropriate contacts within the Pearson Education Global Rights and Permissions department, please visit www.pearsoned. com/permissions/.

Acknowledgments of third-party content appear in the appropriate section within the text.

PEARSON, ALWAYS LEARNING, and MYECONLAB<sup>®</sup> are exclusive trademarks owned by Pearson Education, Inc. or its affiliates in the U.S. and/or other countries.

Unless otherwise indicated herein, any third-party trademarks, logos, or icons that may appear in this work are the property of their respective owners, and any references to third-party trademarks, logos, icons, or other trade dress are for demonstrative or descriptive purposes only. Such references are not intended to imply any sponsorship, endorsement, authorization, or promotion of Pearson's products by the owners of such marks, or any relationship between the owner and Pearson Education, Inc., or its affiliates, authors, licensees, or distributors.

#### Library of Congress Cataloging-in-Publication Data

Names: Hubbard, R. Glenn, author. | O'Brien, Anthony Patrick, author.
Title: Microeconomics / R. Glenn Hubbard, Columbia University, Anthony Patrick O'Brien, Lehigh University.
Description: Sixth Edition. | Pearson : Boston, [2017] | Revised edition of the authors' Microeconomics, 2015. | Includes bibliographical references and index.
Identifiers: LCCN 2015043674 | ISBN 9780134106243 | ISBN 0134106245
Subjects: LCSH: Microeconomics.
Classification: LCC HB172. H83 2017 | DDC 338.5—dc23
LC record available at hfp://lccn.loc.gov/2015043674

10 9 8 7 6 5 4 3 2 1



ISBN 10: 0-13-410624-5 ISBN 13: 978-0-13-410624-3

## The Pearson Series in Economics

Abel/Bernanke/Croushore Macroeconomics\*

Acemoglu/Laibson/List Economics\*

**Bade/Parkin** Foundations of Economics\*

**Berck/Helfand** *The Economics of the Environment* 

**Bierman/Fernandez** Game Theory with Economic Applications

Blanchard Macroeconomics\*

**Blau/Ferber/Winkler** The Economics of Women, Men, and Work

Boardman/Greenberg/Vining/ Weimer Cost-Benefit Analysis

**Boyer** Principles of Transportation Economics

**Branson** Macroeconomic Theory and Policy

**Bruce** *Public Finance and the American Economy* 

Carlton/Perloff Modern Industrial Organization

Case/Fair/Oster Principles of Economics\*

**Chapman** Environmental Economics: Theory, Application, and Policy

Cooter/Ulen Law & Economics

**Daniels/VanHoose** International Monetary & Financial Economics

**Downs** An Economic Theory of Democracy

Ehrenberg/Smith Modern Labor Economics

**Farnham** Economics for Managers

**Folland/Goodman/Stano** *The Economics of Health and Health Care*  Fort Sports Economics

**Froyen** *Macroeconomics* 

**Fusfeld** The Age of the Economist

Gerber International Economics\*

**González-Rivera** Forecasting for Economics and Business

**Gordon** Macroeconomics\*

**Greene** Econometric Analysis

**Gregory** Essentials of Economics

**Gregory/Stuart** *Russian and Soviet Economic Performance and Structure* 

Hartwick/Olewiler The Economics of Natural Resource Use

Heilbroner/Milberg The Making of the Economic Society

Heyne/Boettke/Prychitko The Economic Way of Thinking

**Holt** Markets, Games, and Strategic Behavior

Hubbard/O'Brien Economics\* Money, Banking, and the

Financial System\*

Hubbard/O'Brien/Rafferty Macroeconomics\*

Hughes/Cain American Economic History

Husted/Melvin International Economics

Jehle/Reny Advanced Microeconomic Theory

Johnson-Lans A Health Economics Primer

Keat/Young/Erfle Managerial Economics Klein

Mathematical Methods for Economics

Krugman/Obstfeld/Melitz International Economics: Theory & Policy\*

Laidler The Demand for Money

Leeds/von Allmen The Economics of Sports

Leeds/von Allmen/Schiming Economics\*

Lynn Economic Development: Theory and Practice for a Divided World

Miller Economics Today\* Understanding Modern Economics

Miller/Benjamin The Economics of Macro Issues

Miller/Benjamin/North The Economics of Public Issues

Mills/Hamilton Urban Economics

Mishkin The Economics of Money, Banking, and Financial Markets\*

The Economics of Money, Banking, and Financial Markets, Business School Edition\* Macroeconomics: Policy and

**Murray** Econometrics: A Modern Introduction

**O'Sullivan/Sheffrin/Perez** *Economics: Principles, Applications and Tools*\*

Parkin Economics\*

Practice\*

**Perloff** Microeconomics\* Microeconomics: Theory and

Applications with Calculus\*

**Perloff/Brander** Managerial Economics and Strategy\*

Phelps Health Economics **Pindyck/Rubinfeld** *Microeconomics*\*

Riddell/Shackelford/Stamos/ Schneider Economics: A Tool for Critically Understanding Society

**Roberts** The Choice: A Fable of Free Trade and Protection

Rohlf Introduction to Economic Reasoning

**Roland** Development Economics

Scherer Industry Structure, Strategy, and Public Policy

**Schiller** *The Economics of Poverty and Discrimination* 

**Sherman** Market Regulation

**Stock/Watson** Introduction to Econometrics

**Studenmund** Using Econometrics: A Practical Guide

**Tietenberg/Lewis** Environmental and Natural Resource Economics Environmental Economics and Policy

**Todaro/Smith** Economic Development

**Waldman/Jensen** Industrial Organization: Theory and Practice

Walters/Walters/Appel/ Callahan/Centanni/ Maex/O'Neill Econversations: Today's Students Discuss Today's Issues

Weil Economic Growth

Williamson Macroeconomics

\*denotes MyEconLab titles Visit www.myeconlab.com to learn more.

For Constance, Raph, and Will —R. Glenn Hubbard

For Cindy, Matthew, Andrew, and Daniel —Anthony Patrick O'Brien

# ABOUT THE **AUTHORS**



#### Glenn Hubbard, policymaker, professor, and

**researcher.** R. Glenn Hubbard is the dean and Russell L. Carson Professor of Finance and Economics in the Graduate School of Business at Columbia University and professor of economics in Columbia's Faculty of Arts and Sciences. He is also a research associate of the National Bureau of Economic Research and a director of Automatic Data Processing, Black Rock Closed-End Funds, and MetLife. He received his Ph.D. in economics from Harvard University in 1983. From 2001 to 2003, he served as chairman of the White House Council of Economic Advisers

and chairman of the OECD Economic Policy Committee, and from 1991 to 1993, he was deputy assistant secretary of the U.S. Treasury Department. He currently serves as co-chair of the nonpartisan Committee on Capital Markets Regulation. Hubbard's fields of specialization are public economics, financial markets and institutions, corporate finance, macroeconomics, industrial organization, and public policy. He is the author of more than 100 articles in leading journals, including *American Economic Review*, *Brookings Papers on Economic Activity, Journal of Finance, Journal of Financial Economics, Quarterly Journal of Economics, and Review of Economics and Statistics.* His research has been supported by grants from the National Science Foundation, the National Bureau of Economic Research, and numerous private foundations.



#### Tony O'Brien, award-winning professor and

**researcher.** Anthony Patrick O'Brien is a professor of economics at Lehigh University. He received his Ph.D. from the University of California, Berkeley, in 1987. He has taught principles of economics for more than 20 years, in both large sections and small honors classes. He received the Lehigh University Award for Distinguished Teaching. He was formerly the director of the Diamond Center for Economic Education and was named a Dana Foundation Faculty Fellow and Lehigh Class of 1961 Professor of Economics. He has been a visiting professor at the University of

California, Santa Barbara, and the Graduate School of Industrial Administration at Carnegie Mellon University. O'Brien's research has dealt with issues such as the evolution of the U.S. automobile industry, the sources of U.S. economic competitiveness, the development of U.S. trade policy, the causes of the Great Depression, and the causes of black–white income differences. His research has been published in leading journals, including *American Economic Review, Quarterly Journal of Economics, Journal of Money, Credit, and Banking, Industrial Relations, Journal of Economic History*, and Explorations in Economic History. His research has been supported by grants from government agencies and private foundations.

## BRIEF CONTENTS

Preface A Word of Thanks	P-1 P-25
PART 1: Introduction	
Chapter 1: Economics: Foundations and Models	2
Appendix: Using Graphs and Formulas	27
<b>Chapter 2:</b> Trade-offs, Comparative Advantage, and the Market System	40
<b>Chapter 3:</b> Where Prices Come From: The Interaction of Demand and Supply	72
<b>Chapter 4:</b> Economic Efficiency, Government Price Setting, and Taxes	108
Appendix: Quantitative Demand and Supply Analysis	141

# **PART 2:** Markets in Action: Policy and Applications

<b>Chapter 5:</b> Externalities, Environmental Policy, and Public Goods	146
<b>Chapter 6:</b> Elasticity: The Responsiveness of Demand and Supply	182
Chapter 7: The Economics of Health Care	216

# **PART 3:** Firms in the Domestic and International Economies

<b>Chapter 8:</b> Firms, the Stock Market, and Corporate Governance	250
<b>Appendix:</b> Tools to Analyze Firms' Financial Information	275
<b>Chapter 9:</b> Comparative Advantage and the Gains from International Trade	284

#### **PART 4:** Microeconomic Foundations: Consumers and Firms

Chapter 10: Consumer Choice and Behavioral Economics	318
<b>Appendix:</b> Using Indifference Curves and Budget Lines to Understand Consumer Behavior	350
Chapter 11: Technology, Production, and Costs	364
<b>Appendix:</b> Using Isoquants and Isocost Lines to Understand Production and Cost	393

# **PART 5:** Market Structure and Firm Strategy

Chapter 12: Firms in Perfectly Competitive Markets	406
<b>Chapter 13:</b> Monopolistic Competition: The Competitive Model in a More Realistic Setting	442
Chapter 14: Oligopoly: Firms in Less Competitive Markets	470
Chapter 15: Monopoly and Antitrust Policy	498
Chapter 16: Pricing Strategy	530

# **PART 6:** Labor Markets, Public Choice, and the Distribution of Income

<b>Chapter 17:</b> The Markets for Labor and Other Factors of Production	556
<b>Chapter 18</b> : Public Choice, Taxes, and the Distribution of Income	594
Glossary Company Index Subject Index Credits	G-1 I-1 I-3 C-1

## CONTENTS

Preface	P-1
A Word of Thanks	P-25

#### **PART 1:** Introduction

<b>CHAPTER 1:</b> Economics: Foundations	
and Models	2
Will Smart Devices Revolutionize Health Care?	3
1.1 Three Key Economic Ideas	4
People Are Rational	5
People Respond to Economic Incentives	5
Making the Connection: Does Health Insurance	
Give People an Incentive to Become Obese?	5
Optimal Decisions Are Made at the Margin	7
Solved Problem 1.1: OraSure Makes a Decision	
at the Margin	7
1.2 The Economic Problem That Every Society	
Must Solve	8
Making the Connection: It's Saturday Afternoon;	
Why Aren't You at the Game?	9
What Goods and Services Will Be Produced?	10
How Will the Goods and Services Be Produced?	10
Who Will Receive the Goods and Services Produced?	10
Centrally Planned Economies versus	
Market Economies	10
The Modern "Mixed" Economy	11
Efficiency and Equity	12
1.3 Economic Models	12
The Role of Assumptions in Economic Models	13
Forming and Testing Hypotheses in Economic Models	13
Positive and Normative Analysis	14
Don't Let This Happen to You Don't Confuse	
Positive Analysis with Normative Analysis	15
Economics as a Social Science	15
Making the Connection: Should Medical	
School Be Free?	16
1.4 Microeconomics and Macroeconomics	17
1.5 A Preview of Important Economic Terms	17
Conclusion	19
An Inside Look: Smart Medical Devices—Right	
Before Your Very Eyes	20
*Chapter Summary and Problems	22
Key Terms, Summary, Review Questions, Problems and Applicat	ions
Appendix: Using Graphs and Formulas	27
Graphs of One Variable	28
Graphs of Two Variables	29
Slopes of Lines	30
1	

Taking into Account More Than Two Variables	
on a Graph	30
Positive and Negative Relationships	32
Determining Cause and Effect	32
Are Graphs of Economic Relationships	
Always Straight Lines?	34
Slopes of Nonlinear Curves	34
Formulas	34
Formula for a Percentage Change	35
Formulas for the Areas of a Rectangle and	
a Triangle	36
Summary of Using Formulas	37
Problems and Applications	37
<b>CHAPTER 2:</b> Trade-offs, Comparative	
Advantage, and the Market System	40
•	40
Managers at Tesla Motors Face Trade-offs	41
2.1 Production Possibilities Frontiers	
and Opportunity Costs	42
Graphing the Production Possibilities Frontier	42
<b>Solved Problem 2.1:</b> Drawing a Production	
Possibilities Frontier for Tesla Motors	44
Increasing Marginal Opportunity Costs	46
Economic Growth	47
2.2 Comparative Advantage and Trade	48
Specialization and Gains from Trade	48
Absolute Advantage versus Comparative Advantage	50
Comparative Advantage and the Gains from Trade	51
Don't Let This Happen to You Don't Confuse	
Absolute Advantage and Comparative	
Advantage	51
Solved Problem 2.2: Comparative Advantage	
and the Gains from Trade	52
Making the Connection: Comparative Advantage,	
Opportunity Cost, and Housework	53
2.3 The Market System	54
The Circular Flow of Income	55
The Gains from Free Markets	56
The Market Mechanism	56
Making the Connection: A Story of the	
Market System in Action: How Do You	- <b>-</b>
Make an iPad? The Dala of the Extreme way in the Maylest System.	57
The Role of the Entrepreneur in the Market System	59 59
The Legal Basis of a Successful Market System Making the Connection: An Elementary Case of	39
	61
Copyright Conclusion	<b>63</b>
An Inside Look: You're Going to Need a MUCH	0)
Bigger Charging Station	64
Digger Charging Station	04

\*These end-of-chapter resource materials repeat in all chapters. Select chapters also include Real-Time Data Exercises.

Interaction of Demand and Supply72How Smart Is Your Watch?733.1 The Demand Side of the Market74Demand Schedules and Demand Curves74The Law of Demand75What Explains the Law of Demand?75Holding Everything Else Constant: The Ceteris76Paribus Condition76Variables That Shift Market Demand76Making the Connection: Are Smartwatches77Substitutes for Smartphones?77Making the Connection: Tough Times for81Big Macs and Golf78A Change in Demand versus a Change in Quantity78Demand for iPhones813.2 The Supply Side of the Market82Supply Schedules and Supply Curves83The Law of Supply83Variables That Shift Market Supply83A Change in Supply versus a Change in Quantity80Suppled863.3 Market Equilibrium: Putting Demand86A Supply Together86How Markets Eliminate Surpluses and Shortages87Demand and Supply Both Count88Solved Problem 3.3: Demand and Supply Shifts90The Effect of Shifts in Demand and Supply Over Time90The Effect of Shifts in Demand and Supply over Time90The Effect of Shifts in Demand and Supply over Time90The Effect of Shifts in Demand and Supply over Time90The Effect of Shifts in Demand and Supply over Time90The Effect of Shifts in Demand and Supply over Time90 <td< th=""><th><b>CHAPTER 3:</b> Where Prices Come From: The</th><th></th></td<>	<b>CHAPTER 3:</b> Where Prices Come From: The	
3.1 The Demand Side of the Market       74         Demand Schedules and Demand Curves       74         The Law of Demand       75         What Explains the Law of Demand?       75         What Explains the Law of Demand?       75         What Explains the Law of Demand?       76         Variables That Shift Market Demand       76         Making the Connection: Are Smartwatches       5         Substitutes for Smartphones?       77         Making the Connection: Tough Times for       81         Big Macs and Golf       78         A Change in Demand versus a Change in Quantity       0         Demand for iPhones       81         3.2 The Supply Side of the Market       82         Supply Schedules and Supply Curves       83         The Law of Supply       83         Variables That Shift Market Supply       83         A Change in Supply versus a Change in Quantity       Supplied         Supply Coether       86         How Markets Eliminate Surpluses and Shortages       87         Demand and Supply Both Count       87         Solved Problem 3.3: Demand and Supply       80         Both Count: A Tale of Two Letters       88         3.4 The Effect of Shifts in Supply on Equilibrium       90 <th></th> <th>72</th>		72
Demand Schedules and Demand Curves74The Law of Demand75What Explains the Law of Demand?75Holding Everything Else Constant: The Ceteris76Paribus Condition76Variables That Shift Market Demand76Making the Connection: Are Smartwatches5Substitutes for Smartphones?77Making the Connection: Tough Times for78Big Macs and Golf78A Change in Demand versus a Change in Quantity81Demand for iPhones813.2 The Supply Side of the Market82Supply Schedules and Supply Curves83The Law of Supply83Variables That Shift Market Supply83A Change in Supply versus a Change in Quantity80Supplied863.3 Market Equilibrium: Putting Demand87Boemand and Supply Both Count88Solved Problem 3.3: Demand and Supply80Both Count: A Tale of Two Letters883.4 The Effect of Shifts in Supply on Equilibrium90The Effect of Shifts in Supply on Equilibrium90The Effect of Shifts in Demand and Supply91Trashes Plastic Recycling92Solved Problem 3.4: Can We Predict Changes94In the Price and Quantity of Beef?94Shifts in a Curve versus Movements along a Curve96Don't Let This Happen to You Remember: A Change in a Good's Price Does Not Cause the Demand or Supply Curve to Shift96Conclusion9797An Inside Look: Apple Watch I	How Smart Is Your Watch?	73
The Law of Demand75What Explains the Law of Demand?75Holding Everything Else Constant: The Ceteris75Paribus Condition76Wariables That Shift Market Demand76Making the Connection: Are Smartwatches5Substitutes for Smartphones?77Making the Connection: Tough Times for81Big Macs and Golf78A Change in Demand versus a Change in Quantity81Demanded81Making the Connection: Forecasting the81Demand for iPhones813.2 The Supply Side of the Market82Supply Schedules and Supply Curves83Variables That Shift Market Supply83Variables That Shift Market Supply83A Change in Supply versus a Change in Quantity80Supplied863.3 Market Equilibrium: Putting Demand87Demand and Supply Roth Count88Solved Problem 3.3: Demand and Supply883.4 The Effect of Demand and Supply Shifts90The Effect of Shifts in Demand and Supply Shifts90The Effect of Shifts in Supply on Equilibrium90The Effect of Shifts in Demand and Supply over Time90The Effect of Shifts in Demand and Supply over Time90The Effect of Shifts in Demand and Supply over Time90The Effect of Shifts in Demand and Supply over Time90The Effect of Shifts in Cerve versus Movements along a Curve96Don't Let This Happen to You Remember: A Change in a Good's Price Does Not Cause the		74
What Explains the Law of Demand?75Holding Everything Else Constant: The CeterisParibus Condition76Variables That Shift Market Demand76Making the Connection: Are SmartwatchesSubstitutes for Smartphones?77Making the Connection: Tough Times forBig Macs and Golf78A Change in Demand versus a Change in QuantityDemanded81Making the Connection: Forecasting theDemand for iPhones813.2 The Supply Side of the Market8282Supply Schedules and Supply Curves8376The Law of Supply8383A Change in Supply versus a Change in Quantity83Supplied86863.3 Market Equilibrium: Putting Demand86How Markets Eliminate Surpluses and Shortages87Demand and Supply Both Count88Solved Problem 3.3: Demand and Supply80The Effect of Demand and Supply Shifts90The Effect of Shifts in Demand on Equilibrium90The Effect of Shifts in Demand on Supply over Time90The Effect of Shifts in Demand on Supply over Time90The Effect of Shifts in Demand and Supply over Time90The Effect of Shifts in Genember: A Change in a Good's Price Does Not Cause in the Price and Quantity of Beef?94Shifts in a Curve versus Movements along a Curve96Don't Let This Happen to You Remember: A Change in a Good's Price Does Not Cause the Demand or Supply Curve to Shift96Conclusion9797An Inside Look: Apple Wat	Demand Schedules and Demand Curves	
Holding Everything Else Constant: The Ceteris Paribus Condition76Variables That Shift Market Demand76Making the Connection: Are Smartwatches Substitutes for Smartphones?77Making the Connection: Tough Times for Big Macs and Golf78A Change in Demand versus a Change in Quantity Demanded81Making the Connection: Forecasting the Demand for iPhones813.2 The Supply Side of the Market82Supply Schedules and Supply Curves83The Law of Supply83Variables That Shift Market Supply83A Change in Supply versus a Change in Quantity Supplied863.3 Market Equilibrium: Putting Demand and Supply Together86How Markets Eliminate Surpluses and Shortages Demand and Supply Both Count88Solved Problem 3.3: Demand and Supply Both Count: A Tale of Two Letters883.4 The Effect of Demand and Supply Shifts on Equilibrium90The Effect of Shifts in Supply on Equilibrium The Effect of Shifts in Demand on Equilibrium Trashes Plastic Recycling92Solved Problem 3.4: Can We Predict Changes in the Price and Quantity of Beef?94Shifts in a Curve versus Movements along a Curve the Demand or Supply Curve to Shift96Conclusion97An Inside Look: Apple Watch Inspires Development of Complementary Products98CHAPTER 4: Economic Efficiency, Government Price Setting, and Taxes108The Sharing Economy, Phone Apps, and Rent Control1094.1 Consumer Surplus and Producer Surplus110 <td>The Law of Demand</td> <td>75</td>	The Law of Demand	75
Paribus Condition76Variables That Shift Market Demand76Making the Connection: Are Smartwatches5Substitutes for Smartphones?77Making the Connection: Tough Times for8Big Macs and Golf78A Change in Demand versus a Change in Quantity81Demanded81Making the Connection: Forecasting the81Demand for iPhones813.2 The Supply Side of the Market82Supply Schedules and Supply Curves83The Law of Supply83Variables That Shift Market Supply83A Change in Supply versus a Change in Quantity80Supplied863.3 Market Equilibrium: Putting Demand86and Supply Together86How Markets Eliminate Surpluses and Shortages87Demand and Supply Both Count88Solved Problem 3.3: Demand and Supply90The Effect of Demand and Supply Shifts90on Equilibrium90The Effect of Shifts in Demand and Supply over Time90Making the Connection: Demand and Supply over Time90Making the Connection: Demand and Supply92Solved Problem 3.4: Can We Predict Changes91in the Price and Quantity of Beef?94Shifts in a Curve versus Movements along a Curve96Don't Let This Happen to You Remember: A Change in a Good's Price Does Not Cause the Demand or Supply Curve to Shift96Conclusion9797An Inside Look: Apple Watch Inspires Developm		75
Variables That Shift Market Demand76Making the Connection: Are Smartwatches Substitutes for Smartphones?77Making the Connection: Tough Times for Big Macs and Golf78A Change in Demand versus a Change in Quantity Demanded81Making the Connection: Forecasting the Demand for iPhones813.2 The Supply Side of the Market82Supply Schedules and Supply Curves83The Law of Supply83Variables That Shift Market Supply83A Change in Supply versus a Change in Quantity Supplied863.3 Market Equilibrium: Putting Demand and Supply Together86How Markets Eliminate Surpluses and Shortages Demand and Supply Both Count88Solved Problem 3.3: Demand and Supply Both Count: A Tale of Two Letters883.4 The Effect of Demand and Supply Shifts on Equilibrium90The Effect of Shifts in Demand on Equilibrium The Effect of Shifts in Demand and Supply over Time 9090The Effect of Shifts in Demand and Supply over Time 9192Solved Problem 3.4: Can We Predict Changes in the Price and Quantity of Beef?94Shifts in a Curve versus Movements along a Curve 9696Don't Let This Happen to You Remember: A Change in a Good's Price Does Not Cause the Demand or Supply Curve to Shift96Conclusion9797An Inside Look: Apple Watch Inspires Development of Complementary Products98CHAPTER 4: Economic Efficiency, Government Price Setting, and Taxes108Change in a Good's Price Does Not Cause the Dema	0,0	
Making the Connection: Are Smartwatches Substitutes for Smartphones?77Making the Connection: Tough Times for Big Macs and Golf78A Change in Demand versus a Change in Quantity Demanded81Making the Connection: Forecasting the Demand for iPhones813.2 The Supply Side of the Market82Supply Schedules and Supply Curves83The Law of Supply83Variables That Shift Market Supply83A Change in Supply versus a Change in Quantity Supplied863.3 Market Equilibrium: Putting Demand and Supply Together86How Markets Eliminate Surpluses and Shortages Demand and Supply Both Count88Solved Problem 3.3: Demand and Supply Both Count: A Tale of Two Letters883.4 The Effect of Demand and Supply Shifts on Equilibrium90The Effect of Shifts in Demand and Supply over Time Puthe Effect of Shifts in Demand and Supply over Time Puthe Effect of Shifts in Demand and Supply over Time Puthe Effect of Shifts in Demand and Supply Trashes Plastic Recycling92Solved Problem 3.4: Can We Predict Changes in the Price and Quantity of Beef?94Shifts in a Curve versus Movements along a Curve Poon't Let This Happen to You Remember: A Change in a Good's Price Does Not Cause the Demand or Supply Curve to Shift96Conclusion97An Inside Look: Apple Watch Inspires Development of Complementary Products98CHAPTER 4: Economic Efficiency, Government Price Setting, and Taxes108The Sharing Economy, Phone Apps, and Rent Control109Altors 4: Can Werpedict		
Substitutes for Smartphones?77Making the Connection: Tough Times for Big Macs and Golf78A Change in Demand versus a Change in Quantity Demanded81Making the Connection: Forecasting the Demand for iPhones813.2 The Supply Side of the Market82Supply Schedules and Supply Curves83The Law of Supply83Variables That Shift Market Supply83A Change in Supply versus a Change in Quantity Supplied863.3 Market Equilibrium: Putting Demand and Supply Together86How Markets Eliminate Surpluses and Shortages Demand and Supply Both Count88Solved Problem 3.3: Demand and Supply Both Count: A Tale of Two Letters883.4 The Effect of Demand and Supply Shifts90The Effect of Shifts in Demand and Supply over Time Making the Connection: Demand and Supply over Time 9090The Effect of Shifts in Demand and Supply over Time 9190Making the Connection: Demand and Supply Trashes Plastic Recycling92Solved Problem 3.4: Can We Predict Changes in the Price and Quantity of Beef?94Shifts in a Curve versus Movements along a Curve96Don't Let This Happen to You Remember: A Change in a Good's Price Does Not Cause the Demand or Supply Curve to Shift96Conclusion9797An Inside Look: Apple Watch Inspires Development of Complementary Products98CHAPTER 4: Economic Efficiency, Government Price Setting, and Taxes108The Sharing Economy, Phone Apps, and Rent Control109 <t< td=""><td></td><td>76</td></t<>		76
Making the Connection: Tough Times for Big Macs and Golf78A Change in Demand versus a Change in Quantity Demanded81Making the Connection: Forecasting the Demand for iPhones813.2 The Supply Side of the Market82Supply Schedules and Supply Curves83The Law of Supply83Variables That Shift Market Supply83A Change in Supply versus a Change in Quantity Supplied863.3 Market Equilibrium: Putting Demand and Supply Together86How Markets Eliminate Surpluses and Shortages87Demand and Supply Both Count88Solved Problem 3.3: Demand and Supply Both Count: A Tale of Two Letters883.4 The Effect of Demand and Supply Shifts90The Effect of Shifts in Supply on Equilibrium90The Effect of Shifts in Demand on Equilibrium90The Effect of Shifts in Demand and Supply over Time90Making the Connection: Demand and Supply Trashes Plastic Recycling92Solved Problem 3.4: Can We Predict Changes in the Price and Quantity of Beef?94Shifts in a Curve versus Movements along a Curve96Don't Let This Happen to You Remember: A Change in a Good's Price Does Not Cause the Demand or Supply Curve to Shift96Conclusion9797An Inside Look: Apple Watch Inspires Development of Complementary Products98CHAPTER 4: Economic Efficiency, Government Price Setting, cnd Taxes108The Sharing Economy, Phone Apps, and Rent Control1094.1 Consumer Surplus and Producer Su		
Big Macs and Golf78A Change in Demand versus a Change in Quantity Demanded81Making the Connection: Forecasting the Demand for iPhones813.2 The Supply Side of the Market82Supply Schedules and Supply Curves83The Law of Supply83Variables That Shift Market Supply83A Change in Supply versus a Change in Quantity Supplied863.3 Market Equilibrium: Putting Demand and Supply Together86How Markets Eliminate Surpluses and Shortages87Demand and Supply Both Count88Solved Problem 3.3: Demand and Supply Both Count: A Tale of Two Letters883.4 The Effect of Demand and Supply Shifts90The Effect of Shifts in Demand and Supply over Time90The Effect of Shifts in Demand and Supply over Time90The Effect of Shifts in Demand and Supply over Time91Making the Connection: Demand and Supply Trashes Plastic Recycling92Solved Problem 3.4: Can We Predict Changes in the Price and Quantity of Beef?94Shifts in a Curve versus Movements along a Curve96Don't Let This Happen to You Remember: A Change in a Good's Price Does Not Cause the Demand or Supply Curve to Shift96Conclusion97An Inside Look: Apple Watch Inspires Development of Complementary Products98CHAPTER 4: Economic Efficiency, Government Price Setting, and Taxes108The Sharing Economy, Phone Apps, and Rent Control1094.1 Consumer Surplus and Producer Surplus110 <td></td> <td>77</td>		77
A Change in Demand versus a Change in Quantity Demanded81Making the Connection:Forecasting the Demand for iPhones813.2 The Supply Side of the Market82Supply Schedules and Supply Curves83The Law of Supply83A Change in Supply versus a Change in Quantity Supplied863.3 Market Equilibrium: Putting Demand and Supply Together86How Markets Eliminate Surpluses and Shortages87Demand and Supply Both Count88Solved Problem 3.3:Demand and Supply Both Count:A The Effect of Demand and Supply Both Count: A Tale of Two Letters883.4 The Effect of Demand and Supply on Equilibrium90The Effect of Shifts in Demand and Supply over Time90The Effect of Shifts in Demand and Supply over Time90The Effect of Shifts in Demand and Supply over Time90The Effect of Shifts in Demand and Supply over Time90The Effect of Shifts in Demand and Supply over Time90The Effect of Shifts in Demand and Supply over Time90Making the Connection:Demand and SupplyTrashes Plastic Recycling92Solved Problem 3.4: Can We Predict Changes in the Price and Quantity of Beef?94Shifts in a Curve versus Movements along a Curve96Don't Let This Happen to YouRemember: A Change in a Good's Price Does Not Cause the Demand or Supply Curve to Shift96Conclusion97An Inside Look: Apple Watch Inspires Development of Complementary Products98CHAPTER 4: Econo		
Demanded81Making the Connection:Forecasting the Demand for iPhones813.2 The Supply Side of the Market82Supply Schedules and Supply Curves83The Law of Supply83Variables That Shift Market Supply83A Change in Supply versus a Change in Quantity Supplied863.3 Market Equilibrium: Putting Demand and Supply Together86How Markets Eliminate Surpluses and Shortages87Demand and Supply Both Count88Solved Problem 3.3:Demand and Supply Both Count:Both Count: A Tale of Two Letters883.4 The Effect of Demand and Supply Shifts90The Effect of Shifts in Demand on Equilibrium90The Effect of Shifts in Demand and Supply over Time90The Effect of Shifts in Demand and Supply over Time90The Effect of Shifts in Demand and Supply over Time90The Effect of Shifts in Demand and Supply over Time90The Effect of Shifts in Demand and Supply over Time90The Effect of Shifts in Demand and Supply over Time90The Effect of Shifts in Demand and Supply over Time90The Effect of Shifts in Demand and Supply over Time90The Effect of Shifts in Demand and Supply over Time90The Effect of Shifts in Demand and Supply over Time90Solved Problem 3.4: Can We Predict Changes in the Price and Quantity of Beef?94Shifts in a Curve versus Movements along a Curve96Don't Let This Happen to You Remember: A Change in a Good's Price Does Not		78
Making the Connection: Forecasting the Demand for iPhones813.2 The Supply Side of the Market82Supply Schedules and Supply Curves83The Law of Supply83Variables That Shift Market Supply83A Change in Supply versus a Change in Quantity Supplied863.3 Market Equilibrium: Putting Demand and Supply Together86How Markets Eliminate Surpluses and Shortages87Demand and Supply Both Count88Solved Problem 3.3: Demand and Supply Both Count: A Tale of Two Letters883.4 The Effect of Demand and Supply Shifts90The Effect of Shifts in Supply on Equilibrium The Effect of Shifts in Demand on Equilibrium Trashes Plastic Recycling92Solved Problem 3.4: Can We Predict Changes in the Price and Quantity of Beef?94Shifts in a Curve versus Movements along a Curve96Don't Let This Happen to You Remember: A Change in a Good's Price Does Not Cause the Demand or Supply Curve to Shift96Conclusion97An Inside Look: Apple Watch Inspires Development of Complementary Products98CHAPTER 4: Economic Efficiency, Government Price Setting, and Taxes108The Sharing Economy, Phone Apps, and Rent Control1094.1 Consumer Surplus and Producer Surplus Consumer Surplus110		
Demand for iPhones813.2 The Supply Side of the Market82Supply Schedules and Supply Curves83The Law of Supply83Variables That Shift Market Supply83A Change in Supply versus a Change in Quantity863.3 Market Equilibrium: Putting Demand86and Supply Together86How Markets Eliminate Surpluses and Shortages87Demand and Supply Both Count88Solved Problem 3.3: Demand and Supply80Both Count: A Tale of Two Letters883.4 The Effect of Demand and Supply Shifts90The Effect of Shifts in Supply on Equilibrium90The Effect of Shifts in Demand on Equilibrium90The Effect of Shifts in Demand and Supply over Time90Making the Connection: Demand and Supply92Solved Problem 3.4: Can We Predict Changes94Shifts in a Curve versus Movements along a Curve96Don't Let This Happen to You Remember:97A Change in a Good's Price Does Not Cause98Chapte Look: Apple Watch Inspires98Development of Complementary Products98CHAPTER 4: Economic Efficiency,90Government Price Setting, and Taxes108The Sharing Economy, Phone Apps, and1094.1 Consumer Surplus and Producer Surplus110	Demanarda	81
3.2 The Supply Side of the Market82Supply Schedules and Supply Curves83The Law of Supply83Variables That Shift Market Supply83A Change in Supply versus a Change in Quantity863.3 Market Equilibrium: Putting Demand86and Supply Together86How Markets Eliminate Surpluses and Shortages87Demand and Supply Both Count88Solved Problem 3.3: Demand and Supply80Both Count: A Tale of Two Letters883.4 The Effect of Demand and Supply Shifts90The Effect of Shifts in Supply on Equilibrium90The Effect of Shifts in Demand on Equilibrium90The Effect of Shifts in Demand and Supply over Time90Making the Connection: Demand and Supply92Solved Problem 3.4: Can We Predict Changes91in the Price and Quantity of Beef?94Shifts in a Curve versus Movements along a Curve96Don't Let This Happen to You Remember: A Change in a Good's Price Does Not Cause the Demand or Supply Curve to Shift96Conclusion97An Inside Look: Apple Watch Inspires Development of Complementary Products98CHAPTER 4: Economic Efficiency, Government Price Setting, and Taxes108The Sharing Economy, Phone Apps, and Rent Control1094.1 Consumer Surplus and Producer Surplus110	Making the Connection: Forecasting the	
Supply Schedules and Supply Curves83The Law of Supply83Variables That Shift Market Supply83A Change in Supply versus a Change in Quantity86Supplied86 <b>3.3 Market Equilibrium: Putting Demand</b> 86and Supply Together86How Markets Eliminate Surpluses and Shortages87Demand and Supply Both Count88Solved Problem 3.3: Demand and Supply80Both Count: A Tale of Two Letters88 <b>3.4 The Effect of Demand and Supply Shifts</b> 90The Effect of Shifts in Supply on Equilibrium90The Effect of Shifts in Demand on Equilibrium90The Effect of Shifts in Demand and Supply over Time90Making the Connection: Demand and Supply92Solved Problem 3.4: Can We Predict Changes94Shifts in a Curve versus Movements along a Curve96Don't Let This Happen to You Remember:94A Change in a Good's Price Does Not Cause96Conclusion97An Inside Look: Apple Watch Inspires98Development of Complementary Products98CHAPTER 4: Economic Efficiency,90Government Price Setting, and Taxes108The Sharing Economy, Phone Apps, and109A.1 Consumer Surplus and Producer Surplus110Consumer Surplus110		81
The Law of Supply83Variables That Shift Market Supply83A Change in Supply versus a Change in Quantity86Supplied86 <b>3.3 Market Equilibrium: Putting Demand</b> 86and Supply Together86How Markets Eliminate Surpluses and Shortages87Demand and Supply Both Count88Solved Problem 3.3: Demand and Supply Both Count: A Tale of Two Letters88 <b>3.4 The Effect of Demand and Supply Shifts</b> 90The Effect of Shifts in Supply on Equilibrium90The Effect of Shifts in Demand on Equilibrium90The Effect of Shifts in Demand and Supply over Time90Making the Connection: Demand and Supply92Solved Problem 3.4: Can We Predict Changes in the Price and Quantity of Beef?94Shifts in a Curve versus Movements along a Curve96Don't Let This Happen to You Remember: A Change in a Good's Price Does Not Cause the Demand or Supply Curve to Shift96Conclusion97An Inside Look: Apple Watch Inspires Development of Complementary Products98CHAPTER 4: Economic Efficiency, Government Price Setting, and Taxes108The Sharing Economy, Phone Apps, and Rent Control1094.1 Consumer Surplus and Producer Surplus110	3.2 The Supply Side of the Market	82
Variables That Shift Market Supply83A Change in Supply versus a Change in Quantity Supplied86 <b>3.3 Market Equilibrium: Putting Demand</b> 86 <b>and Supply Together</b> 86How Markets Eliminate Surpluses and Shortages87Demand and Supply Both Count88 <b>Solved Problem 3.3:</b> Demand and Supply Both Count: A Tale of Two Letters88 <b>3.4 The Effect of Demand and Supply Shifts</b> 90The Effect of Shifts in Supply on Equilibrium90The Effect of Shifts in Demand on Equilibrium90The Effect of Shifts in Demand and Supply over Time90Making the Connection: Demand and Supply over Time90Making the Connection: Demand and Supply Trashes Plastic Recycling92Solved Problem 3.4: Can We Predict Changes in the Price and Quantity of Beef?94Shifts in a Curve versus Movements along a Curve96Don't Let This Happen to You Remember: A Change in a Good's Price Does Not Cause the Demand or Supply Curve to Shift96Conclusion97An Inside Look: Apple Watch Inspires Development of Complementary Products98CHAPTER 4: Economic Efficiency, Government Price Setting, and Taxes108The Sharing Economy, Phone Apps, and Rent Control1094.1 Consumer Surplus and Producer Surplus110	Supply Schedules and Supply Curves	83
A Change in Supply versus a Change in Quantity Supplied863.3 Market Equilibrium: Putting Demand and Supply Together86How Markets Eliminate Surpluses and Shortages87Demand and Supply Both Count88Solved Problem 3.3: Demand and Supply Both Count: A Tale of Two Letters883.4 The Effect of Demand and Supply Shifts on Equilibrium90The Effect of Shifts in Supply on Equilibrium90The Effect of Shifts in Demand on Equilibrium90The Effect of Shifts in Demand on Equilibrium90The Effect of Shifts in Demand and Supply over Time90Making the Connection: Demand and Supply over Time90Making the Connection: Demand and Supply Trashes Plastic Recycling92Solved Problem 3.4: Can We Predict Changes in the Price and Quantity of Beef?94Shifts in a Curve versus Movements along a Curve96Don't Let This Happen to You Remember: A Change in a Good's Price Does Not Cause the Demand or Supply Curve to Shift96Conclusion97An Inside Look: Apple Watch Inspires Development of Complementary Products98CHAPTER 4: Economic Efficiency, Government Price Setting, and Taxes108The Sharing Economy, Phone Apps, and Rent Control1094.1 Consumer Surplus and Producer Surplus110	The Law of Supply	83
Supplied863.3 Market Equilibrium: Putting Demandand Supply Together86How Markets Eliminate Surpluses and Shortages87Demand and Supply Both Count88Solved Problem 3.3: Demand and Supply80Both Count: A Tale of Two Letters883.4 The Effect of Demand and Supply Shifts90The Effect of Shifts in Supply on Equilibrium90The Effect of Shifts in Demand on Equilibrium90The Effect of Shifts in Demand and Supply over Time90Making the Connection: Demand and Supply over Time90Making the Connection: Demand and Supply7Trashes Plastic Recycling92Solved Problem 3.4: Can We Predict Changes94Shifts in a Curve versus Movements along a Curve96Don't Let This Happen to You Remember:96A Change in a Good's Price Does Not Cause97An Inside Look: Apple Watch Inspires98CHAPTER 4: Economic Efficiency,98Chapter 4: Economic Efficiency,98The Sharing Economy, Phone Apps, and1094.1 Consumer Surplus and Producer Surplus110Consumer Surplus110	Variables That Shift Market Supply	83
3.3 Market Equilibrium: Putting Demand and Supply Together86How Markets Eliminate Surpluses and Shortages87Demand and Supply Both Count88Solved Problem 3.3: Demand and Supply Both Count: A Tale of Two Letters883.4 The Effect of Demand and Supply Shifts90The Effect of Shifts in Supply on Equilibrium90The Effect of Shifts in Demand on Equilibrium90The Effect of Shifts in Demand on Equilibrium90The Effect of Shifts in Demand and Supply over Time90Making the Connection: Demand and Supply Trashes Plastic Recycling92Solved Problem 3.4: Can We Predict Changes in the Price and Quantity of Beef?94Shifts in a Curve versus Movements along a Curve96Don't Let This Happen to You Remember: A Change in a Good's Price Does Not Cause the Demand or Supply Curve to Shift96Conclusion97An Inside Look: Apple Watch Inspires Development of Complementary Products98CHAPTER 4: Economic Efficiency, Government Price Setting, and Taxes108The Sharing Economy, Phone Apps, and Rent Control1094.1 Consumer Surplus and Producer Surplus110	A Change in Supply versus a Change in Quantity	
and Supply Together86How Markets Eliminate Surpluses and Shortages87Demand and Supply Both Count88Solved Problem 3.3: Demand and Supply80Both Count: A Tale of Two Letters883.4 The Effect of Demand and Supply Shifts90The Effect of Shifts in Supply on Equilibrium90The Effect of Shifts in Demand on Equilibrium90The Effect of Shifts in Demand on Equilibrium90The Effect of Shifts in Demand and Supply over Time90Making the Connection: Demand and Supply7Trashes Plastic Recycling92Solved Problem 3.4: Can We Predict Changes94Shifts in a Curve versus Movements along a Curve96Don't Let This Happen to You Remember:97A Change in a Good's Price Does Not Cause97An Inside Look: Apple Watch Inspires98CHAPTER 4: Economic Efficiency,98CHAPTER 4: Economic Efficiency,98The Sharing Economy, Phone Apps, and1094.1 Consumer Surplus and Producer Surplus110Consumer Surplus110	Supplied	86
How Markets Eliminate Surpluses and Shortages87Demand and Supply Both Count88Solved Problem 3.3: Demand and Supply Both Count: A Tale of Two Letters883.4 The Effect of Demand and Supply Shifts90The Effect of Shifts in Supply on Equilibrium90The Effect of Shifts in Demand on Equilibrium90The Effect of Shifts in Demand on Equilibrium90The Effect of Shifts in Demand and Supply over Time90Making the Connection: Demand and Supply over Time90Making the Connection: Demand and Supply7Trashes Plastic Recycling92Solved Problem 3.4: Can We Predict Changes94Shifts in a Curve versus Movements along a Curve96Don't Let This Happen to You Remember: A Change in a Good's Price Does Not Cause the Demand or Supply Curve to Shift96Conclusion97An Inside Look: Apple Watch Inspires Development of Complementary Products98CHAPTER 4: Economic Efficiency, Government Price Setting, and Taxes108The Sharing Economy, Phone Apps, and Rent Control1094.1 Consumer Surplus and Producer Surplus110	3.3 Market Equilibrium: Putting Demand	
Demand and Supply Both Count88Solved Problem 3.3: Demand and Supply Both Count: A Tale of Two Letters883.4 The Effect of Demand and Supply Shifts90on Equilibrium90The Effect of Shifts in Supply on Equilibrium90The Effect of Shifts in Demand on Equilibrium90The Effect of Shifts in Demand and Supply over Time90Making the Connection: Demand and Supply over Time90Making the Connection: Demand and Supply over Time90Making the Connection: Demand and Supply Trashes Plastic Recycling92Solved Problem 3.4: Can We Predict Changes in the Price and Quantity of Beef?94Shifts in a Curve versus Movements along a Curve96Don't Let This Happen to You Remember: A Change in a Good's Price Does Not Cause the Demand or Supply Curve to Shift96Conclusion97An Inside Look: Apple Watch Inspires Development of Complementary Products98CHAPTER 4: Economic Efficiency, Government Price Setting, and Taxes108The Sharing Economy, Phone Apps, and Rent Control1094.1 Consumer Surplus and Producer Surplus110Consumer Surplus110	and Supply Together	86
Solved Problem 3.3: Demand and Supply Both Count: A Tale of Two Letters883.4 The Effect of Demand and Supply Shifts90on Equilibrium90The Effect of Shifts in Supply on Equilibrium90The Effect of Shifts in Demand on Equilibrium90The Effect of Shifts in Demand and Supply over Time90Making the Connection: Demand and Supply over Time90Making the Connection: Demand and Supply92Solved Problem 3.4: Can We Predict Changes in the Price and Quantity of Beef?94Shifts in a Curve versus Movements along a Curve96Don't Let This Happen to You Remember: A Change in a Good's Price Does Not Cause the Demand or Supply Curve to Shift96Conclusion97An Inside Look: Apple Watch Inspires Development of Complementary Products98CHAPTER 4: Economic Efficiency, Government Price Setting, and Taxes108The Sharing Economy, Phone Apps, and Rent Control1094.1 Consumer Surplus and Producer Surplus Consumer Surplus110	How Markets Eliminate Surpluses and Shortages	87
Solved Problem 3.3: Demand and Supply Both Count: A Tale of Two Letters883.4 The Effect of Demand and Supply Shifts90on Equilibrium90The Effect of Shifts in Supply on Equilibrium90The Effect of Shifts in Demand on Equilibrium90The Effect of Shifts in Demand and Supply over Time90Making the Connection: Demand and Supply over Time90Making the Connection: Demand and Supply92Solved Problem 3.4: Can We Predict Changes in the Price and Quantity of Beef?94Shifts in a Curve versus Movements along a Curve96Don't Let This Happen to You Remember: A Change in a Good's Price Does Not Cause the Demand or Supply Curve to Shift96Conclusion97An Inside Look: Apple Watch Inspires Development of Complementary Products98CHAPTER 4: Economic Efficiency, Government Price Setting, and Taxes108The Sharing Economy, Phone Apps, and Rent Control1094.1 Consumer Surplus and Producer Surplus Consumer Surplus110	Demand and Supply Both Count	88
3.4 The Effect of Demand and Supply Shiftson Equilibrium90The Effect of Shifts in Supply on Equilibrium90The Effect of Shifts in Demand on Equilibrium90The Effect of Shifts in Demand and Supply over Time90Making the Connection: Demand and Supply over Time90Trashes Plastic Recycling92Solved Problem 3.4: Can We Predict Changes92in the Price and Quantity of Beef?94Shifts in a Curve versus Movements along a Curve96Don't Let This Happen to You Remember: A Change in a Good's Price Does Not Cause the Demand or Supply Curve to Shift96Conclusion97An Inside Look: Apple Watch Inspires Development of Complementary Products98CHAPTER 4: Economic Efficiency, Government Price Setting, and Taxes108The Sharing Economy, Phone Apps, and Rent Control1094.1 Consumer Surplus and Producer Surplus Consumer Surplus110		
on Equilibrium90The Effect of Shifts in Supply on Equilibrium90The Effect of Shifts in Demand on Equilibrium90The Effect of Shifts in Demand and Supply over Time90The Effect of Shifts in Demand and Supply over Time90Making the Connection: Demand and Supply over Time90Solved Problem 3.4: Can We Predict Changes92in the Price and Quantity of Beef?94Shifts in a Curve versus Movements along a Curve96Don't Let This Happen to You Remember: A Change in a Good's Price Does Not Cause the Demand or Supply Curve to Shift96Conclusion97An Inside Look: Apple Watch Inspires Development of Complementary Products98CHAPTER 4: Economic Efficiency, Government Price Setting, and Taxes108The Sharing Economy, Phone Apps, and Rent Control1094.1 Consumer Surplus and Producer Surplus Consumer Surplus110		88
The Effect of Shifts in Supply on Equilibrium90The Effect of Shifts in Demand on Equilibrium90The Effect of Shifts in Demand and Supply over Time90Making the Connection: Demand and Supply90Trashes Plastic Recycling92Solved Problem 3.4: Can We Predict Changes91in the Price and Quantity of Beef?94Shifts in a Curve versus Movements along a Curve96Don't Let This Happen to You Remember:96A Change in a Good's Price Does Not Cause96the Demand or Supply Curve to Shift96Conclusion97An Inside Look: Apple Watch Inspires98Development of Complementary Products98CHAPTER 4: Economic Efficiency,108The Sharing Economy, Phone Apps, and1094.1 Consumer Surplus and Producer Surplus110Consumer Surplus110	3.4 The Effect of Demand and Supply Shifts	
The Effect of Shifts in Demand on Equilibrium90The Effect of Shifts in Demand and Supply over Time90Making the Connection: Demand and Supply Trashes Plastic Recycling92Solved Problem 3.4: Can We Predict Changes in the Price and Quantity of Beef?94Shifts in a Curve versus Movements along a Curve96Don't Let This Happen to You Remember: A Change in a Good's Price Does Not Cause the Demand or Supply Curve to Shift96Conclusion97An Inside Look: Apple Watch Inspires Development of Complementary Products98CHAPTER 4: Economic Efficiency, Government Price Setting, and Taxes108The Sharing Economy, Phone Apps, and Rent Control1094.1 Consumer Surplus and Producer Surplus Consumer Surplus110	on Equilibrium	90
The Effect of Shifts in Demand and Supply over Time90Making the Connection: Demand and Supply Trashes Plastic Recycling92Solved Problem 3.4: Can We Predict Changes in the Price and Quantity of Beef?94Shifts in a Curve versus Movements along a Curve96Don't Let This Happen to You Remember: A Change in a Good's Price Does Not Cause the Demand or Supply Curve to Shift96Conclusion97An Inside Look: Apple Watch Inspires Development of Complementary Products98CHAPTER 4: Economic Efficiency, Government Price Setting, and Taxes108The Sharing Economy, Phone Apps, and Rent Control1094.1 Consumer Surplus and Producer Surplus110	The Effect of Shifts in Supply on Equilibrium	90
The Effect of Shifts in Demand and Supply over Time90Making the Connection: Demand and Supply Trashes Plastic Recycling92Solved Problem 3.4: Can We Predict Changes in the Price and Quantity of Beef?94Shifts in a Curve versus Movements along a Curve96Don't Let This Happen to You Remember: A Change in a Good's Price Does Not Cause the Demand or Supply Curve to Shift96Conclusion97An Inside Look: Apple Watch Inspires Development of Complementary Products98CHAPTER 4: Economic Efficiency, Government Price Setting, and Taxes108The Sharing Economy, Phone Apps, and Rent Control1094.1 Consumer Surplus and Producer Surplus110	The Effect of Shifts in Demand on Equilibrium	90
Making the Connection: Demand and Supply Trashes Plastic Recycling92Solved Problem 3.4: Can We Predict Changes in the Price and Quantity of Beef?94Shifts in a Curve versus Movements along a Curve96Don't Let This Happen to You Remember: A Change in a Good's Price Does Not Cause the Demand or Supply Curve to Shift96Conclusion97An Inside Look: Apple Watch Inspires Development of Complementary Products98CHAPTER 4: Economic Efficiency, Government Price Setting, and Taxes108The Sharing Economy, Phone Apps, and Rent Control1094.1 Consumer Surplus and Producer Surplus Consumer Surplus110		90
Trashes Plastic Recycling92Solved Problem 3.4: Can We Predict Changes in the Price and Quantity of Beef?94Shifts in a Curve versus Movements along a Curve96Don't Let This Happen to You Remember: A Change in a Good's Price Does Not Cause the Demand or Supply Curve to Shift96Conclusion97An Inside Look: Apple Watch Inspires Development of Complementary Products98CHAPTER 4: Economic Efficiency, Government Price Setting, and Taxes108The Sharing Economy, Phone Apps, and Rent Control1094.1 Consumer Surplus and Producer Surplus Consumer Surplus110		
Solved Problem 3.4: Can We Predict Changes in the Price and Quantity of Beef?94Shifts in a Curve versus Movements along a Curve96Don't Let This Happen to You Remember: A Change in a Good's Price Does Not Cause the Demand or Supply Curve to Shift96Conclusion97An Inside Look: Development of Complementary Products98CHAPTER 4: Economic Efficiency, Government Price Setting, and Taxes108The Sharing Economy, Phone Apps, and Rent Control1094.1 Consumer Surplus and Producer Surplus Consumer Surplus110		92
<ul> <li>in the Price and Quantity of Beef?</li> <li>94</li> <li>Shifts in a Curve versus Movements along a Curve</li> <li>Don't Let This Happen to You Remember: <ul> <li>A Change in a Good's Price Does Not Cause</li> <li>the Demand or Supply Curve to Shift</li> </ul> </li> <li>Conclusion</li> <li>97</li> <li>An Inside Look: Apple Watch Inspires <ul> <li>Development of Complementary Products</li> </ul> </li> <li>CHAPTER 4: Economic Efficiency,</li> <li>Government Price Setting, and Taxes</li> <li>The Sharing Economy, Phone Apps, and</li> <li>Rent Control</li> <li>4.1 Consumer Surplus and Producer Surplus</li> <li>Consumer Surplus</li> </ul>		
Shifts in a Curve versus Movements along a Curve96Don't Let This Happen to You Remember: A Change in a Good's Price Does Not Cause the Demand or Supply Curve to Shift96Conclusion97An Inside Look: Apple Watch Inspires Development of Complementary Products98CHAPTER 4: Economic Efficiency, Government Price Setting, and Taxes108The Sharing Economy, Phone Apps, and Rent Control1094.1 Consumer Surplus and Producer Surplus Consumer Surplus110		94
Don't Let This Happen to You Remember: A Change in a Good's Price Does Not Cause the Demand or Supply Curve to Shift96Conclusion97An Inside Look: Apple Watch Inspires Development of Complementary Products98CHAPTER 4: Economic Efficiency, Government Price Setting, and Taxes108The Sharing Economy, Phone Apps, and Rent Control1094.1 Consumer Surplus and Producer Surplus110		96
A Change in a Good's Price Does Not Cause the Demand or Supply Curve to Shift96Conclusion97An Inside Look: Apple Watch Inspires Development of Complementary Products98CHAPTER 4: Economic Efficiency, Government Price Setting, and Taxes108The Sharing Economy, Phone Apps, and Rent Control1094.1 Consumer Surplus and Producer Surplus110Consumer Surplus110		
the Demand or Supply Curve to Shift96Conclusion97An Inside Look: Apple Watch Inspires Development of Complementary Products98CHAPTER 4: Economic Efficiency, Government Price Setting, and Taxes108The Sharing Economy, Phone Apps, and Rent Control1094.1 Consumer Surplus and Producer Surplus Consumer Surplus110		
Conclusion97An Inside Look:Apple Watch Inspires Development of Complementary Products98CHAPTER 4:Economic Efficiency, Government Price Setting, and Taxes108The Sharing Economy, Phone Apps, and Rent Control1094.1 Consumer Surplus and Producer Surplus Consumer Surplus110		96
Development of Complementary Products98CHAPTER 4: Economic Efficiency, Government Price Setting, and Taxes108The Sharing Economy, Phone Apps, and Rent Control1094.1 Consumer Surplus and Producer Surplus110Consumer Surplus110	11,	<b>9</b> 7
Development of Complementary Products98CHAPTER 4: Economic Efficiency, Government Price Setting, and Taxes108The Sharing Economy, Phone Apps, and Rent Control1094.1 Consumer Surplus and Producer Surplus110Consumer Surplus110	An Inside Look: Apple Watch Inspires	
CHAPTER 4: Economic Efficiency, Government Price Setting, and Taxes108The Sharing Economy, Phone Apps, and Rent Control1094.1 Consumer Surplus and Producer Surplus110Consumer Surplus110		98
Government Price Setting, and Taxes108The Sharing Economy, Phone Apps, and109Rent Control1094.1 Consumer Surplus and Producer Surplus110Consumer Surplus110	1 1 7	
Government Price Setting, and Taxes108The Sharing Economy, Phone Apps, and109Rent Control1094.1 Consumer Surplus and Producer Surplus110Consumer Surplus110		
The Sharing Economy, Phone Apps, andRent Control1094.1 Consumer Surplus and Producer Surplus110Consumer Surplus110	-	
Rent Control1094.1 Consumer Surplus and Producer Surplus110Consumer Surplus110	Government Price Setting, and Taxes	108
Rent Control1094.1 Consumer Surplus and Producer Surplus110Consumer Surplus110	The Sharing Economy, Phone Apps, and	
<b>4.1 Consumer Surplus and Producer Surplus110</b> Consumer Surplus110		109
Consumer Surplus 110		
		110
from Broadband Internet Service 112	from Broadband Internet Service	112

Producer Surplus	113
What Consumer Surplus and Producer	
Surplus Measure	114
4.2 The Efficiency of Competitive Markets	115
Marginal Benefit Equals Marginal Cost in	
Competitive Equilibrium	115
Economic Surplus	116
Deadweight Loss	116
Economic Surplus and Economic Efficiency	117
4.3 Government Intervention in the Market: Price	
Floors and Price Ceilings	117
Price Floors: Government Policy in	
Agricultural Markets	118
Making the Connection: Price Floors in Labor	
Markets: The Debate over Minimum	
Wage Policy	119
Price Ceilings: Government Rent Control Policy in	
Housing Markets	120
Don't Let This Happen to You Don't Confuse	
"Scarcity" with "Shortage"	122
Black Markets and Peer-to-Peer Sites	122
Solved Problem 4.3: What's the Economic Effect	
of a Black Market in Renting Apartments?	122
The Results of Government Price Controls:	
Winners, Losers, and Inefficiency	124
Making the Connection: Why Is Uber Such a	
Valuable Company?	124
Positive and Normative Analysis of Price	
Ceilings and Price Floors	125
4.4 The Economic Effect of Taxes	125
The Effect of Taxes on Economic Efficiency	125
Tax Incidence: Who Actually Pays a Tax?	126
Solved Problem 4.4: When Do Consumers	
Pay All of a Sales Tax Increase?	127
Making the Connection: Is the Burden of the	
Social Security Tax Really Shared Equally	
between Workers and Firms?	129
Conclusion	131
An Inside Look at Policy: Airbnb Customers to	
Pay Hotel Taxes	132
Appendix: Quantitative Demand and Supply	
Analysis	141
Demand and Supply Equations	141
Calculating Consumer Surplus and Producer Surplus	142

# **PART 2:** Markets in Action: Policy and Applications

CHAPTER 5: Externalities, Environmental	
Policy, and Public Goods	146
Can Economic Policy Help Protect the	
Environment?	147
5.1 Externalities and Economic Efficiency	148
The Effect of Externalities	148

Externalities and Market Failure	150
What Causes Externalities?	151
5.2 Private Solutions to Externalities: The	
Coase Theorem	151
The Economically Efficient Level of Pollution	
Reduction	152
Making the Connection: The Clean Air Act:	
How a Government Policy Reduced Infant	
Mortality	152
The Basis for Private Solutions to Externalities	154
Don't Let This Happen to You Remember That	
It's the Net Benefit That Counts	155
Do Property Rights Matter?	156
The Problem of Transactions Costs	156
The Coase Theorem	156
Making the Connection: How Can You Defend	
Your Knees on a Plane Flight?	157
5.3 Government Policies to Deal with Externalities	158
Imposing a Tax When There Is a Negative Externality	158
Providing a Subsidy When There Is a Positive	
Externality	159
Making the Connection: Should the Government	
Tax Cigarettes and Soda?	159
Solved Problem 5.3: Dealing with the	
Externalities of Car Driving	161
Command-and-Control versus Market-Based	
Approaches	163
The End of the Sulfur Dioxide Cap-and-Trade System	163
Are Tradable Emission Allowances Licenses to	
Pollute?	164
Making the Connection: Can a Carbon Tax	
Reduce Global Warming?	164
5.4 Four Categories of Goods	165
The Demand for a Public Good	166
The Optimal Quantity of a Public Good	168
Solved Problem 5.4: Determining the Optimal	
Level of Public Goods	169
Common Resources	171
Conclusion	173
CHAPTER 6: Elasticity: The Responsiveness	
of Demand and Supply	182
Do People Respond to Changes	102
	183
6.1 The Price Elasticity of Demand and	104
	184
Measuring the Price Elasticity of Demand	184
Elastic Demand and Inelastic Demand	185
An Example of Computing Price Elasticities	185
The Midpoint Formula	186
Solved Problem 6.1: Calculating the Price	107
Elasticity of Demand	187
When Demand Curves Intersect, the Flatter Curve Is More Elastic	188
Polar Cases of Perfectly Elastic and Perfectly	100
POLAR CASES OF PERFECTIVE HASTIC AND PERFECTIV	

Inelastic Demand

Don't Let This Happen to You Don't Confuse	
Inelastic with Perfectly Inelastic	189
6.2 The Determinants of the Price	
Elasticity of Demand	191
Availability of Close Substitutes	191
Passage of Time	191
Luxuries versus Necessities	191
Definition of the Market	191
Share of a Good in a Consumer's Budget	192
Some Estimated Price Elasticities of Demand	192
6.3 The Relationship between Price Elasticity of	1/2
Demand and Total Revenue	193
Elasticity and Revenue with a Linear Demand Curve	194
Solved Problem 6.3: Price and Revenue Don't	171
Always Move in the Same Direction	195
Making the Connection: Why Does Amazon	177
Care about Price Elasticity?	196
6.4 Other Demand Elasticities	<b>1</b> 90 <b>197</b>
	197
Cross-Price Elasticity of Demand	
Income Elasticity of Demand	198
Making the Connection: Price Elasticity,	
Cross-Price Elasticity, and Income Elasticity	100
in the Market for Alcoholic Beverages	199
6.5 Using Elasticity to Analyze the	200
Disappearing Family Farm	200
<b>Solved Problem 6.5:</b> Using Price Elasticity to	201
Analyze a Policy of Taxing Gasoline	201
6.6 The Price Elasticity of Supply	202
and Its Measurement	202
Measuring the Price Elasticity of Supply	202
Determinants of the Price Elasticity of Supply	203
Making the Connection: Why Are Oil Prices So	
Unstable?	203
Polar Cases of Perfectly Elastic and Perfectly	
Inelastic Supply	204
Using Price Elasticity of Supply to Predict Changes	
in Price	206
Conclusion	207
<b>CHAPTER 7:</b> The Economics of Health Care	216
	217
How Much Will You Pay for Health Insurance?	217
7.1 The Improving Health of People in the	
United States	218
Changes over Time in U.S. Health	219
Reasons for Long-Run Improvements in U.S. Health	219
7.2 Health Care around the World	220
The U.S. Health Care System	220
Making the Connection: The Increasing	
Importance of Health Care in the U.S. Economy	222
The Health Care Systems of Canada, Japan,	_
and the United Kingdom	223
Comparing Health Care Outcomes around	
the World	224
7.3 Information Problems and Externalities	
in the Market for Health Care	226
Adverse Selection and the Market for "Lemons"	226

Asymmetric Information in the Market for Health	
Insurance	227
Don't Let This Happen to You Don't Confuse	
Adverse Selection with Moral Hazard	228
Externalities in the Market for Health Care	229
Should the Government Run the Health	
Care System?	231
7.4 The Debate over Health Care Policy	
in the United States	232
The Rising Cost of Health Care	232
Making the Connection: Are U.S. Firms	
Handicapped by Paying for Their Employees'	
Health Insurance?	234
Explaining Increases in Health Care Spending	235
<b>Solved Problem 7.4:</b> Recent Trends in Health Care	238
The Continuing Debate over Health Care Policy	239
Making the Connection: How Much Is That	
MRI Scan?	241
Conclusion	243

# **PART 3:** Firms in the Domestic and International Economies

#### **CHAPTER 8:** Firms, the Stock Market, and 250 **Corporate Governance** Is Twitter the Next Facebook? 251 8.1 Types of Firms 252 Who Is Liable? Limited and Unlimited Liability 252 Corporations Earn the Majority of Revenue and Profits 253 Making the Connection: Why Are Fewer Young People Starting Businesses? 254 The Structure of Corporations and the Principal-Agent Problem 255 8.2 How Firms Raise Funds 256 Sources of External Funds 256 Making the Connection: The Rating Game: Is the U.S. Treasury Likely to Default on Its Bonds? 257 Stock and Bond Markets Provide Capital-and Information 259 Don't Let This Happen to You When Twitter Shares Are Sold, Twitter Doesn't Get the Money 260 The Fluctuating Stock Market 260 Making the Connection: Why Are Many People Poor Stock Market Investors? 261 Solved Problem 8.2: Why Does Warren Buffett Like Mutual Funds? 262 8.3 Using Financial Statements to Evaluate a Corporation 263 The Income Statement 264 The Balance Sheet 265 8.4 Corporate Governance Policy and the Financial Crisis of 2007–2009 265 The Accounting Scandals of the Early 2000s 265 The Financial Crisis of 2007-2009 266

Did Principal–Agent Problems Help Cause the 2007–2009 Financial Crisis? <b>Solved Problem 8.4:</b> Will Dodd-Frank Improve	267
Corporate Governance?	268
Conclusion	269
Appendix: Tools to Analyze Firms' Financial	
Information	275
Using Present Value to Make Investment Decisions	275
Solved Problem 8A.1: How to Receive Your	
Contest Winnings	277
Using Present Value to Calculate Bond Prices	277
Using Present Value to Calculate Stock Prices	278
A Simple Formula for Calculating Stock Prices	279
Going Deeper into Financial Statements	280
Analyzing Income Statements	280
Analyzing Balance Sheets	281
<b>CHAPTER 9:</b> Comparative Advantage	
and the Gains from International Trade	284
President Obama, Nike, and Free Trade	285
9.1 The United States in the International Economy	286
The Importance of Trade to the U.S. Economy	287
Making the Connection: Would New Balance	
Be Helped or Hurt by the Trans-Pacific	
Partnership?	287
U.S. International Trade in a World Context	288
9.2 Comparative Advantage in International Trade	289
A Brief Review of Comparative Advantage	289
Comparative Advantage and Absolute Advantage	290
9.3 How Countries Gain from International Trade	291
Increasing Consumption through Trade	291
Solved Problem 9.3: The Gains from Trade	292
Why Don't We See Complete Specialization?	294
Does Anyone Lose as a Result of International Trade?	
<b>Don't Let This Happen to You</b> Remember	27.
That Trade Creates Both Winners and Losers	295
Where Does Comparative Advantage Come From?	295
Comparative Advantage over Time: The Rise and	2//
Fall—and Rise—of the U.S. Consumer Electronics	
Industry	296
9.4 Government Policies That Restrict	
International Trade	296
Tariffs	297
Quotas and Voluntary Export Restraints	299
Measuring the Economic Effect of the Sugar Quota	300
Solved Problem 9.4: Measuring the Economic	
Effect of a Quota	301
The High Cost of Preserving Jobs with Tariffs	
and Quotas	302
Making the Connection: Smoot-Hawley, the	
Politics of Tariffs, and the Price of Protecting	
a Vanishing Industry	302
Gains from Unilateral Elimination of Tariffs	
and Quotas	304
Other Barriers to Trade	304

9.5 The Arguments over Trade Policies and	
Globalization	305
Why Do Some People Oppose the World Trade	
Organization?	305
Making the Connection: Protecting Consumer	
Health or Protecting U.S. Firms from	
Competition?	307
Dumping	308
Positive versus Normative Analysis (Once Again)	308
Conclusion	309

#### **PART 4:** Microeconomic Foundations: Consumers and Firms

CHAPTER 10: Consumer Choice and	
Behavioral Economics	318
J.C. Penney Customers Didn't Buy into	
"Everyday Low Prices"	319
10.1 Utility and Consumer Decision Making	320
An Overview of the Economic Model of	
Consumer Behavior	320
Utility	320
The Principle of Diminishing Marginal Utility	321
The Rule of Equal Marginal Utility per Dollar Spent	321
Solved Problem 10.1: Finding the Optimal	
Level of Consumption	324
What if the Rule of Equal Marginal Utility	
per Dollar Does Not Hold?	325
Don't Let This Happen to You Equalize Marginal	
Utilities per Dollar	326
The Income Effect and Substitution Effect of a Price	
Change	327
10.2 Where Demand Curves Come From	328
Making the Connection: Are There Any Upward-	
Sloping Demand Curves in the Real World?	330
10.3 Social Influences on Decision Making	331
The Effects of Celebrity Endorsements	331
Network Externalities	332
Does Fairness Matter?	333
Making the Connection: Is Uber Price Gouging?	336
10.4 Behavioral Economics: Do People Make	
Their Choices Rationally?	337
Pitfalls in Decision Making	337
Making the Connection: A Blogger Who	
Understands the Importance of Ignoring	
Sunk Costs	339
The Behavioral Economics of Shopping	340
Making the Connection: J.C. Penney Meets	
Behavioral Economics	341
Conclusion	343
Appendix: Using Indifference Curves and	
Budget Lines to Understand Consumer Behavior	350
Consumer Preferences	350
Indifference Curves	350

The Slope of an Indifference Curve	351
Can Indifference Curves Ever Cross?	351
The Budget Constraint	352
Choosing the Optimal Consumption of Pizza	
and Coke	353
Making the Connection: Dell Determines	
the Optimal Mix of Products	354
Deriving the Demand Curve	355
Solved Problem 10A.1: When Does a Price	
Change Make a Consumer Better Off?	356
The Income Effect and the Substitution Effect	
of a Price Change	358
How a Change in Income Affects Optimal	
Consumption	359
The Slope of the Indifference Curve, the Slope	
of the Budget Line, and the Rule of Equal	
Marginal Utility per Dollar Spent	359
The Rule of Equal Marginal Utility per Dollar	
Spent Revisited	360
CHAPTER 11: Technology,	
Production, and Costs	364
Will the Cost of MOOCs Revolutionize	245
Higher Education?	365
11.1 Technology: An Economic Definition	366
Making the Connection: UPS Uses Technology	244
to Deal with a Surge in Holiday Packages	366
<b>11.2</b> The Short Run and the Long Run in Economics	36/
The Difference between Fixed Costs and	247
Variable Costs	367
Making the Connection: Fixed Costs in the	2(0
Publishing Industry	368
Implicit Costs versus Explicit Costs	368
The Production Function	369
A First Look at the Relationship between	270
Production and Cost	370
11.3 The Marginal Product of Labor and	271
the Average Product of Labor	371
The Law of Diminishing Returns	371 372
Graphing Production Making the Connection: Adam Smith's Famous	372
Account of the Division of Labor in a	
Pin Factory	373
	כ / כ
The Relationship between Marginal Product and Average Product	373
An Example of Marginal and Average Values:	נ / נ
	374
College Grades 11.4 The Relationship between Short-Run	5/4
Production and Short-Run Cost	375
Marginal Cost	375
Why Are the Marginal and Average Cost	כ / כ
Curves U Shaped?	375
Solved Problem 11.4: Calculating Marginal	נ / נ
Cost and Average Cost	377
11.5 Graphing Cost Curves	378
11.5 Graphing Cost Curves 11.6 Costs in the Long Run	
11.0 Cosis III the Long Run	380

Economies of Scale	380
Long-Run Average Cost Curves for Automobile	
Factories	381
Solved Problem 11.6: Using Long-Run Average	
Cost Curves to Understand Business Strategy	381
Making the Connection: The Colossal River Rouge:	
Diseconomies of Scale at Ford Motor Company	383
Don't Let This Happen to You Don't Confuse	
Diminishing Returns with Diseconomies	
of Scale	384
Conclusion	385
Appendix: Using Isoquants and Isocost Lines	
to Understand Production and Cost	393
	393
Isoquants	<b>393</b>
An Isoquant Graph	393 394
The Slope of an Isoquant Isocost Lines	
	<b>394</b>
Graphing the Isocost Line	394
The Slope and Position of the Isocost Line	394
Choosing the Cost-Minimizing Combination	201
of Capital and Labor	396
Different Input Price Ratios Lead to Different	207
Input Choices	396
<b>Solved Problem 11A.1:</b> Firms Responding to	207
Differences in Input Price Ratios	397
Another Look at Cost Minimization	398
Solved Problem 11A.2: Determining the	
Optimal Combination of Inputs	399
Making the Connection: Do National Football	100
League Teams Behave Efficiently?	400
The Expansion Path	401

# **PART 5:** Market Structure and Firm Strategy

CHAPTER 12: Firms in Perfectly	
Competitive Markets	406
Are Cage-Free Eggs the Road to Riches?	<b>40</b> 7
12.1 Perfectly Competitive Markets	409
A Perfectly Competitive Firm Cannot Affect	
the Market Price	409
The Demand Curve for the Output of a Perfectly	
Competitive Firm	410
Don't Let This Happen to You Don't Confuse the	
Demand Curve for Farmer Parker's Wheat	
with the Market Demand Curve for Wheat	410
12.2 How a Firm Maximizes Profit in a Perfectly	
Competitive Market	411
Revenue for a Firm in a Perfectly Competitive Market	412
Determining the Profit-Maximizing Level	
of Output	412
12.3 Illustrating Profit or Loss on the Cost	
Curve Graph	414
Showing Profit on a Graph	415

Solved Problem 12.3: Determining	
Profit-Maximizing Price and Quantity	416
Don't Let This Happen to You Remember That	
Firms Maximize Their Total Profit, Not Their	
Profit per Unit	418
Illustrating When a Firm Is Breaking Even or	
Operating at a Loss	418
Making the Connection: Losing Money in the	
Solar Panel Industry	419
12.4 Deciding Whether to Produce or to Shut	
Down in the Short Run	420
The Supply Curve of a Firm in the Short Run	421
<b>Solved Problem 12.4:</b> When to Shut Down an	
Oil Well	422
The Market Supply Curve in a Perfectly	
Competitive Industry	423
12.5 "If Everyone Can Do It, You Can't Make	
Money at It": The Entry and Exit of Firms	
in the Long Run	423
Economic Profit and the Entry or Exit Decision	424
Long-Run Equilibrium in a Perfectly Competitive	
Market	427
The Long-Run Supply Curve in a Perfectly	
Competitive Market	427
Making the Connection: In the Apple Apps Store,	
Easy Entry Makes the Long Run Pretty Short	429
Increasing-Cost and Decreasing-Cost Industries	429
12.6 Perfect Competition and Efficiency	430
Productive Efficiency	430
<b>Solved Problem 12.6:</b> How Productive Efficiency	
Benefits Consumers	430
Allocative Efficiency	432
Conclusion	433

#### CHAPTER 13: Monopolistic Competition: The

Competitive Model in a More Realistic Setting 442

Is Chipotle the New McDonald's?	443
13.1 Demand and Marginal Revenue for a Firm	
in a Monopolistically Competitive Market	444
The Demand Curve for a Monopolistically	
Competitive Firm	444
Marginal Revenue for a Firm with a	
Downward-Sloping Demand Curve	444
13.2 How a Monopolistically Competitive Firm	
Maximizes Profit in the Short Run	446
Solved Problem 13.2: Does Minimizing Cost	
Maximize Profit at Apple?	448
13.3 What Happens to Profits in the Long Run?	449
How Does the Entry of New Firms Affect the	
Profits of Existing Firms?	449
Don't Let This Happen to You Don't Confuse	
Zero Economic Profit with Zero Accounting	
Profit	450
Making the Connection: Is the Trend toward	
Healthy Eating a Threat to Chipotle's Market	
Niche?	452

Is Zero Economic Profit Inevitable in the Long Run? Solved Problem 13.3: Buffalo Wild Wings	452
Increases Costs to Increase Demand	453
13.4 Comparing Monopolistic Competition	
and Perfect Competition	455
Excess Capacity under Monopolistic Competition	455
Is Monopolistic Competition Inefficient?	456
How Consumers Benefit from Monopolistic	
Competition	456
Making the Connection: Are All Cupcakes	
the Same?	456
13.5 How Marketing Differentiates Products	457
Brand Management	457
Advertising	458
Defending a Brand Name	458
13.6 What Makes a Firm Successful?	458
Making the Connection: Is Being the First Firm	
in the Market a Key to Success?	459
Conclusion	461
CHAPTER 14: Oligopoly: Firms in Less	
Competitive Markets	470
Apple, Spotify, and the Music Streaming	
Revolution	471
14.1 Oligopoly and Barriers to Entry	472
Barriers to Entry	473
Making the Connection: Hard Times in	17.5
Atlantic City	475
14.2 Game Theory and Oligopoly	476
A Duopoly Game: Price Competition between	
Two Firms	476
Firm Behavior and the Prisoner's Dilemma	478
Don't Let This Happen to You Don't	
Misunderstand Why Each Firm Ends Up	
Charging a Price of \$9.99	478
Solved Problem 14.2: Is Same-Day	
Delivery a Prisoner's Dilemma for Walmart	
and Amazon?	478
Can Firms Escape the Prisoner's Dilemma?	479
Making the Connection: Do Airlines Collude on	
Capacity to Keep Prices High?	481
Cartels: The Case of OPEC	482
14.3 Sequential Games and Business Strategy	484
Deterring Entry	484
Solved Problem 14.3: Is Deterring Entry	100
Always a Good Idea?	486
Bargaining 14.4 The Five Competitive Forces Model	486 <b>488</b>
Competition from Existing Firms	488
The Threat from Potential Entrants	488
Competition from Substitute Goods or Services	489
The Bargaining Power of Buyers	489
The Bargaining Power of Suppliers	489
Making the Connection: Can We Predict	,
Which Firms Will Continue to Be Successful?	489
Conclusion	491

<b>CHAPTER 15:</b> Monopoly and Antitrust Policy	498
A Monopoly on Lobster Dinners in Maine? 15.1 Is Any Firm Ever Really a Monopoly? Making the Connection: Is the NCAA	<mark>499</mark> 500
a Monopoly?	500
15.2 Where Do Monopolies Come From?	<b>502</b>
Government Action Blocks Entry	502
Making the Connection: Does Hasbro Have a	<i>J</i> 02
Monopoly on Monopoly?	503
Control of a Key Resource	504
Making the Connection: Are Diamond Profits	201
Forever? The De Beers Diamond Monopoly	504
Network Externalities	505
Natural Monopoly	506
15.3 How Does a Monopoly Choose Price	200
and Output?	507
Marginal Revenue Once Again	507
Profit Maximization for a Monopolist	509
Solved Problem 15.3: Finding the	,0,
Profit-Maximizing Price and Output for a	
Cable Monopoly	510
<b>Don't Let This Happen to You</b> Don't Assume That Charging a Higher Price Is Always More	510
Profitable for a Monopolist 15.4 Does Monopoly Reduce Economic	511
Efficiency?	511
Comparing Monopoly and Perfect Competition	511
Measuring the Efficiency Losses from Monopoly How Large Are the Efficiency Losses Due	512
to Monopoly?	513
Market Power and Technological Change	514
15.5 Government Policy toward Monopoly	514
Antitrust Laws and Antitrust Enforcement	514
Making the Connection: Did Apple Violate the Law in Pricing e-Books?	515
Mergers: The Trade-off between Market Power and	
Efficiency The Department of Justice and FTC Merger	517
Guidelines	518
Regulating Natural Monopolies <b>Solved Problem 15.5:</b> What Should Your College	520
Charge for a MOOC?	521
Conclusion	523
CHAPTER 16: Pricing Strategy	530
Walt Disney Discovers the Magic of Big Data 16.1 Pricing Strategy, the Law of One Price,	531
and Arbitrage	532
Arbitrage	532
Solved Problem 16.1: Is Arbitrage	
Just a Rip-off?	533
Why Don't All Firms Charge the Same Price?	533
16.2 Price Discrimination: Charging Different	
Prices for the Same Product	534
The Requirements for Successful Price	
Discrimination	534

Don't Let This Happen to You Don't Confuse	
Price Discrimination with Other Types of	
Discrimination	535
An Example of Price Discrimination	535
Solved Problem 16.2: How Apple Uses Price	
Discrimination to Increase Profits	536
Airlines: The Kings of Price Discrimination	537
Making the Connection: Why Is the Price of a	
J.Crew Jacket So Much Lower at an Outlet Mall?	539
Perfect Price Discrimination	539
Price Discrimination across Time	541
Can Price Discrimination Be Illegal?	541
Making the Connection: The Internet Leaves	
You Open to Price Discrimination	542
16.3 Other Pricing Strategies	543
Odd Pricing: Why Is the Price \$2.99 Instead of \$3.00?	543
Why Do McDonald's and Other Firms Use Cost-Plus	
Pricing?	544
Making the Connection: Cost-Plus Pricing in the	
Publishing Industry	544
How Can Using Two-Part Tariffs Increase a Firm's	
Profits?	546
Conclusion	549

# **PART 6:** Labor Markets, Public Choice, and the Distribution of Income

CHAPTER 17: The Markets for Labor and	
Other Factors of Production	556
Rio Tinto Mines with Robots	557
17.1 The Demand for Labor	558
The Marginal Revenue Product of Labor	558
<b>Solved Problem 17.1:</b> Hiring Decisions by a	
Firm That Is a Price Maker	560
The Market Demand Curve for Labor	561
Factors That Shift the Market Demand Curve	
for Labor	561
17.2 The Supply of Labor	562
The Market Supply Curve of Labor	563
Factors That Shift the Market Supply Curve of Labor	563
17.3 Equilibrium in the Labor Market	564
The Effect on Equilibrium Wages of a Shift in	
Labor Demand	565
Making the Connection: Is Investing in a College	
Education a Good Idea?	565
The Effect on Equilibrium Wages of a Shift in Labor	
Supply	566
Making the Connection: Should You Fear the	
Effect of Robots on the Labor Market?	567
17.4 Explaining Differences in Wages	569
Don't Let This Happen to You Remember That	
Prices and Wages Are Determined at the Margin	571
Making the Connection: Technology and the	
Earnings of "Superstars"	571

Compensating Differentials	572
Discrimination	573
Solved Problem 17.4: Is Passing "Comparable	
Worth" Legislation a Good Way to Close	
the Gap between Men's and Women's Pay?	574
Making the Connection: Does Greg Have an	
Easier Time Finding a Job Than Jamal?	576
Labor Unions 17.5 Personnel Economics	578 <b>579</b>
	3/9
Should Workers' Pay Depend on How Much They Work or on How Much They Produce?	579
Making the Connection: A Better Way to Sell	3/9
Contact Lenses	580
Other Considerations in Setting Compensation	580
Systems	581
17.6 The Markets for Capital and	501
Natural Resources	582
The Market for Capital	582
The Market for Natural Resources	583
Monopsony	584
The Marginal Productivity Theory of Income	201
Distribution	584
Conclusion	585
CHAPTER 18: Public Choice, Taxes, and	
the Distribution of Income	594
	074
Should the Government Use the Tax System	
to Reduce Inequality?	<b>595</b>
18.1 Public Choice	596
How Do We Know the Public Interest? Models	
of Voting	596
Government Failure?	598
Is Government Regulation Necessary?	600
18.2 The Tax System	600
An Overview of the U.S. Tax System	601
Progressive and Regressive Taxes	602
Making the Connection: Which Groups Pay	(02
the Most in Federal Taxes?	603
Marginal and Average Income Tax Rates	604
The Corporate Income Tax	604
International Comparison of Corporate Income Taxes	605
Evaluating Taxes	605
18.3 Tax Incidence Revisited: The Effect of	005
Price Elasticity	607
<b>Don't Let This Happen to You</b> Don't Confuse	007
Who Pays a Tax with Who Bears the Burden	
of the Tax	
	608
Making the Connection: Do Cornorations Really	608
Making the Connection: Do Corporations Really Bear the Burden of the Federal Corporate	608
Bear the Burden of the Federal Corporate	
Bear the Burden of the Federal Corporate Income Tax?	608 609
Bear the Burden of the Federal Corporate	

18.4 Income Distribution and Poverty	611
Measuring the Income Distribution and	
Measuring Poverty	611
Showing the Income Distribution with a	
Lorenz Curve	612
Problems in Measuring Poverty and the	
Distribution of Income	613
Solved Problem 18.4: What's the Difference	
between Income Mobility and Income	
Inequality?	615
Explaining Income Inequality	617
Policies to Reduce Income Inequality	618

Making the Connection: Who Are the 1 Percent,	
and How Do They Earn Their Incomes?	620
Income Distribution and Poverty around	
the World	621
Conclusion	623
Glossary	G-1
Company Index	I-1
Subject Index	I-3
Credits	C-1



The following chart helps you organize your syllabus based on your teaching preferences and objectives:

Core	Optional	Policy
Chapter 1: Economics: Foundations and Models	Chapter 1 Appendix: Using Graphs and Formulas	
<b>Chapter 2:</b> Trade-offs, Comparative Advantage, and the Market System		
<b>Chapter 3:</b> Where Prices Come From: The Interaction of Demand and Supply		
	Chapter 4 Appendix: Quantitative Demand and Supply Analysis	Chapter 4: Economic Efficiency, Government Price Setting, and Taxes
		Chapter 5: Externalities, Environmental Policy, and Public Goods
<b>Chapter 6:</b> Elasticity: The Responsiveness of Demand and Supply		
		Chapter 7: The Economics of Health Care
	<b>Chapter 8:</b> Firms, the Stock Market, and Corporate Governance	
	<b>Chapter 8 Appendix:</b> Tools to Analyze Firms' Financial Information	
<b>Chapter 9:</b> Comparative Advantage and the Gains from International Trade		

Core	Optional	Policy
	Chapter 10: Consumer Choice and Behavioral Economics	
	<b>Chapter 10 Appendix:</b> Using Indifference Curves and Budget Lines to Understand Consumer Behavior	
Chapter 11: Technology, Production, and Costs	<b>Chapter 11 Appendix:</b> Using Isoquants and Isocost Lines to Understand Production and Cost	
Chapter 12: Firms in Perfectly Competitive Markets		
<b>Chapter 13:</b> Monopolistic Competition: The Competitive Model in a More Realistic Setting		
Chapter 14: Oligopoly: Firms in Less Competitive Markets		
Chapter 15: Monopoly and Antitrust Policy		
	Chapter 16: Pricing Strategy	
<b>Chapter 17:</b> The Markets for Labor and Other Factors of Production		
		<b>Chapter 18:</b> Public Choice, Taxes, and the Distribution of Income

This page intentionally left blank

Our approach in this new edition remains what it was in the first edition, published more than 10 years ago: To provide students and instructors with an economics text that delivers complete economics coverage with many real-world business examples. Our goal has been to teach economics in a "widget-free" way by using real-world business and policy examples. We are gratified by the enthusiastic response from students and instructors who have used the first five editions of this book and who have made it one of the best-selling economics textbooks on the market.

Much has happened in the U.S. and world economies since we prepared the previous edition. We have incorporated many of these developments in the new real-world examples in this edition and also in the digital resources.

## **Digital Resources**

While our basic approach of placing applications in the forefront of the discussion remains the same, this new edition has been thoroughly revised. We have a wide array of digital resources for students and instructors to use with either the eText version of the book or the MyEconLab supplement to the printed text. Below is an overview. Please see Preface pages 11–15 for more details.

#### Digital Features Located in MyEconLab

MyEconLab is a unique online course management, testing, and tutorial resource. It is included with the eText version of the book or as a supplement to the print book. Students and instructors will find the following online resources to accompany the sixth edition:

- Videos. There are more than 60 *Making the Connection* features in the book that provide real-world reinforcement of key concepts. Each feature is accompanied by a two- or three-minute video of the author explaining the key point of that *Making the Connection*. Related assessment is included with each video, so students can test their understanding. The goal of these videos is to summarize key content and bring the applications to life. In our experience, many students benefit from this type of online learning and assessment.
- **Concept Checks.** Each section of each learning objective concludes with an online Concept Check that contains one or two multiple-choice, true/false, or fill-in questions. These checks act as "speed bumps" that encourage students to stop and check their understanding of fundamental terms and concepts before moving on to the next section. The goal of this digital resource is to help students assess their progress on a section-by-section basis, so they can be better prepared for homework, quizzes, and exams.
- Animations. Graphs are the backbone of introductory economics, but many students struggle to understand and work with them. Each of the 161 numbered figures in the text has a supporting animated version online. The goal of this digital resource is to help students understand shifts in curves, movements along curves, and changes in equilibrium values. Having an animated version of a graph helps students who have difficulty interpreting the static version in the printed text. Graded practice exercises are included with the animations. In our experience, many students benefit from this type of online learning.
- **Interactive Solved Problems.** Many students have difficulty applying economic concepts to solving problems. The goal of this digital resource is to help students overcome this hurdle by giving them a model of how to solve an economic problem by breaking it down step by step. Each of the 38 *Solved Problems* in the printed text is accompanied by

a similar problem online, so students can have more practice and build their problemsolving skills. These interactive tutorials help students learn to think like economists and apply basic problem-solving skills to homework, quizzes, and exams. The goal is for students to build skills they can use to analyze real-world economic issues they hear and read about in the news. Each *Solved Problem* in MyEconLab and the digital eText also includes at least one additional graded practice exercise for students.

- **Graphs Updated with Real-Time Data from FRED.** The following figures are continuously updated online with the latest available data from FRED (Federal Reserve Economic Data), which is a comprehensive, up-to-date data set maintained by the Federal Reserve Bank of St. Louis: Figure 7.5, "Spending on Health Care around the World," Figure 8.2, "Movements in Stock Market Indexes," Figure 9.1, "International Trade Is of Increasing Importance to the United States," and Figure 9.3, "International Trade as a Percentage of GDP." Students can display a pop-up graph that shows new data plotted in the graph. The goal of this digital feature is to help students understand how to work with data and understand how including new data affects graphs.
- Interactive Problems and Exercises Updated with Real-Time Data from FRED. Chapter 8, "Firms, the Stock Market, and Corporate Governance," includes four realtime data exercises that use the latest data from FRED. The goal of this digital feature is to help students become familiar with this key data source, learn how to locate data, and develop skills in interpreting data.

## New to the Sixth Edition Chapters

- All companies in the chapter openers have been either replaced with new companies or updated with current information.
- Chapters 1–4 include new *An Inside Look* news articles and analyses to help students apply economic thinking to current events and policy debates. Additional news articles and analyses are updated weekly on MyEconLab.
- There are 25 new *Making the Connection* features to help students tie economic concepts to current events and policy issues.
- There are 8 new *Solved Problems*. This feature helps students break down and answer economic problems step by step.

#### New Chapter Openers, *Making the Connections*, *Solved Problems*, and *Inside Looks*

Here are the new or heavily revised chapter-opening business cases and accompanying *Inside Look* news articles. The business or issue introduced in the chapter opener is revisited within the chapter in either a *Making the Connection* or a *Solved Problem*. The following are new to this edition. Please see the detailed table of contents for the list of features for all chapters.

Chapter 1, "Economics: Foundations and Models," opens with a new discussion of whether smart devices will revolutionize health care and closes with *An Inside Look* newspaper article and analysis of how Google is adding to its growing list of technological innovations by partnering with Swiss pharmaceutical company Novartis to develop smart contact lenses to help patients manage diabetes. New *Solved Problem 1.1* examines how managers at medical technology firm OraSure use marginal analysis to make an advertising decision. A new *Making the Connection* examines how opportunity costs can help us understand why many students have stopped attending college football games.

Chapter 2, "Trade-offs, Comparative Advantage, and the Market System," opens with a new discussion of the manufacturing decisions managers at Tesla Motors face and

closes with *An Inside Look* that discusses the resources Apple has assembled to meet an aggressive plan to develop and produce an electric vehicle as early as 2020. A new *Making the Connection* uses Sir Arthur Conan Doyle's legendary character Sherlock Holmes to illustrate copyright laws for books and movies.

Chapter 3, "Where Prices Come From: The Interaction of Demand and Supply," opens with a new discussion of the market for smartwatches and closes with *An Inside Look* that examines how the Apple smartwatch is inspiring the development of other wearable devices. There are three new *Making the Connections*: "Are Smartwatches Substitutes for Smartphones?"; "Tough Times for Big Macs and Golf"; and "Demand and Supply Trashes Plastic Recycling."

Chapter 4, "Economic Efficiency, Government Price Setting, and Taxes," opens with an updated discussion of how Airbnb and the sharing economy affects rent control policy in San Francisco and closes with *An Inside Look* that examines why government officials in Malibu, California, imposed a tax on short-term rentals of apartments booked through Airbnb. A new *Making the Connection* examines why investors expect Uber to be very profitable.

Chapter 5, "Externalities, Environmental Policy, and Public Goods," opens with a new discussion of President Obama's Clean Power Plan. A new *Making the Connection* uses the frequent conflicts between passengers over reclining airline seats to illustrate property rights.

Chapter 6, "Elasticity: The Responsiveness of Demand and Supply," opens with a revised and updated discussion of the price elasticity of gasoline. A new *Making the Connection* discusses why Amazon cares about price elasticity.

Chapter 7, "The Economics of Health Care," opens with a new discussion of how the Patient Protection and Affordable Care Act of 2010 could affect the health care plan at T. Cain Grocery, which operates five Piggly Wiggly supermarkets in Alabama and Florida. New *Solved Problem 7.4* shows students how to use the demand and supply model to explain changes in health care spending. A new *Making the Connection* discusses the increasing importance of health care in the U.S. economy.

Chapter 8, "Firms, the Stock Market, and Corporate Governance," opens with a new discussion of Twitter and the benefits and costs of becoming a publicly owned firm. New *Solved Problem 8.2* analyzes why Warren Buffett likes mutual funds, and new *Solved Problem 8.4* discusses whether Dodd-Frank will improve corporate governance. There are two new *Making the Connections*: "Why Are Fewer Young People Starting Businesses?" and "Why Are Many People Poor Stock Market Investors?"

Chapter 9, "Comparative Advantage and the Gains from International Trade," opens with a new discussion of President Obama, Nike, and the Trans-Pacific Partnership (TPP). There are three new *Making the Connections*: "Would New Balance Be Helped or Hurt by the Trans-Pacific Partnership?"; "Smoot-Hawley, the Politics of Tariffs, and Protecting a Vanishing Industry"; and "Protecting Consumer Health or Protecting U.S. Firms from Competition?"

Chapter 10, "Consumer Choice and Behavioral Economics," opens with an updated discussion of a failed pricing strategy at J. C. Penney. A new *Making the Connection* discusses whether Uber is price gouging by charging more when demand for rides is high.

Chapter 11, "Technology, Production, and Costs," opens with a new discussion of MOOCs (massive open online courses). A new *Making the Connection* explains how UPS adopted new technology to deliver more packages with the same number of workers and planes. A new *Solved Problem* in the appendix discusses how firms respond to differences in input price ratios.

Chapter 12, "Firms in Perfectly Competitive Markets," opens with a new discussion of cage-free eggs. New *Solved Problem* 12.4 examines when managers should shut down an oil well.

Chapter 13, "Monopolistic Competition: The Competitive Model in a More Realistic Setting," opens with a new discussion of the sources of Chipotle Mexican Grill's success. There are two new *Making the Connections*: "Is the Trend toward Healthy Eating a Threat to Chipotle's Market Niche?" and "Are All Cupcakes the Same?" New *Solved Problem* 13.3 examines Buffalo Wild Wings' strategy to differentiate its restaurants.

Chapter 14, "Oligopoly: Firms in Less Competitive Markets," opens with a new discussion of Apple, Spotify, and the music streaming revolution. The chapter includes two new *Making the Connections*: "Hard Times in Atlantic City" and "Do Airlines Collude on Capacity to Keep Prices High?"

Chapter 15, "Monopoly and Antitrust Policy," includes a new *Making the Connection* that examines whether the National Collegiate Athletic Association (NCAA) should be considered a monopoly. New *Solved Problem 15.5* shows students how to determine a pricing strategy for a MOOC (massive open online course).

Chapter 16, "Pricing Strategy," opens with new coverage of Walt Disney's MagicBands and how the company uses "big data" to help determine pricing. A new *Making the Connection* illustrates how clothing manufacturers can segment their sales by using outlet stores.

Chapter 17, "The Markets for Labor and Other Factors of Production," opens with a new discussion of how Rio Tinto Mines has used robots to replace some workers. There are three new *Making the Connections*: "Is Investing in a College Education a Good Idea?"; "Should You Fear the Effect of Robots on the Labor Market?"; and "Technology and the Earnings of 'Superstars."

Chapter 18, "Public Choice, Taxes, and the Distribution of Income," opens with updated coverage of the debate about tax policy among the 2016 presidential candidates and includes new *Solved Problem 18.4* about income mobility. Section 18.4, "Income Distribution and Policy," has been reorganized and includes the new subsection "Policies to Reduce Income Inequality."

- To make room for the new content described earlier, we have cut approximately 21 *Making the Connections* and 5 *Solved Problems* from the previous edition and transferred some of them to the book's *Instructor's Manual*, where they are available for instructors who wish to continue using them.
- Figures and tables have been updated with the latest data available.
- Many of the end-of-chapter problems have been either replaced or updated. To most chapters, we have added one or two new problems that include graphs for students to analyze. Chapter 8 has a category called *Real-Time Data Exercises*.
- Finally, we have gone over the text literally line by line, tightening the discussion, rewriting unclear points, and making many small changes. We are grateful to the many instructors and students who made suggestions for improvements in the previous edition. We have done our best to incorporate as many of those suggestions as possible.

## **The Foundation:**

### **Contextual Learning and Modern Organization**

We believe a course is a success if students can apply what they have learned to both their personal lives and their careers, and if they have developed the analytical skills to understand what they read in the media. That's why we explain economic concepts by using many real-world business examples and applications in the chapter openers, graphs, *Making the* 

*Connection* features, *An Inside Look* features, and end-of-chapter problems. This approach helps both business majors and liberal arts majors become educated consumers, voters, and citizens. In addition to our widget-free approach, we have a modern organization and place interesting policy topics early in the book to pique student interest.

We are convinced that students learn to apply economic principles best if they are taught in a familiar context. Whether they become artists, social workers, bankers, or government employees, students benefit from understanding economics. Though business students will have many opportunities to see economic principles in action in various courses, liberal arts students may not. We therefore use many diverse real-world business and policy examples to illustrate economic concepts and develop educated consumers, voters, and citizens. Here are a few highlights of our approach to microeconomics:

- A strong set of introductory chapters. The introductory chapters provide students with a solid foundation in the basics. We emphasize the key ideas of marginal analysis and economic efficiency. In Chapter 4, "Economic Efficiency, Government Price Setting, and Taxes," we use the concepts of consumer and producer surplus to measure the economic effects of price ceilings and price floors as they relate to the familiar examples of rental properties and the minimum wage. (We revisit consumer and producer surplus in Chapter 9, "Comparative Advantage and the Gains from International Trade," where we discuss outsourcing and analyze government policies that affect trade; in Chapter 15, "Monopoly and Antitrust Policy," where we examine the effect of market power on economic efficiency; and in Chapter 16, "Pricing Strategy," where we examine the effect of firm pricing policy on economic efficiency.) In Chapter 8, "Firms, the Stock Market, and Corporate Governance," we provide students with a basic understanding of how firms are organized, raise funds, and provide information to investors. We also illustrate how in a market system entrepreneurs meet consumer wants and efficiently organize production.
- Early coverage of policy issues. To expose students to policy issues early in the course, we discuss health care policy in Chapter 1, "Economics: Foundations and Models"; rent control and the minimum wage in Chapter 4, "Economic Efficiency, Government Price Setting, and Taxes"; air pollution, global warming, and public goods in Chapter 5, "Externalities, Environmental Policy, and Public Goods"; government policy toward illegal drugs in Chapter 6, "Elasticity: The Responsiveness of Demand and Supply"; and health care policy in Chapter 7, "The Economics of Health Care."
- Complete coverage of monopolistic competition. We devote a full chapter, Chapter 13, "Monopolistic Competition: The Competitive Model in a More Realistic Setting," to monopolistic competition prior to covering oligopoly and monopoly in Chapter 14, "Oligopoly: Firms in Less Competitive Markets," and Chapter 15, "Monopoly and Antitrust Policy." Although many instructors cover monopolistic competition very briefly or dispense with it entirely, we think it is an overlooked tool for reinforcing the basic message of how markets work in a context that is much more familiar to students than are the agricultural examples that dominate other discussions of perfect competition. We use the monopolistic competition model to introduce the downward-sloping demand curve material usually introduced in a monopoly chapter. This approach helps students grasp the important point that nearly all firms-not just monopolies-face downward-sloping demand curves. Covering monopolistic competition directly after perfect competition also allows for early discussion of topics such as brand management and sources of competitive success. Nevertheless, we wrote the chapter so that instructors who prefer to cover monopoly (Chapter 15, "Monopoly and Antitrust Policy") directly after perfect competition (Chapter 12, "Firms in Perfectly Competitive Markets") can do so without loss of continuity.
- Extensive, realistic game theory coverage. In Chapter 14, "Oligopoly: Firms in Less Competitive Markets," we use game theory to analyze competition among oligopolists. Game theory helps students understand how companies with market power make strategic decisions in many competitive situations. We use familiar companies such as Apple, Amazon, Dell, Spotify, and Walmart in our game theory applications.

• Unique coverage of pricing strategy. In Chapter 16, "Pricing Strategy," we explore how firms use pricing strategies to increase profits. Students encounter pricing strategies everywhere—when they buy a movie ticket, book a flight for spring break, or research book prices online. We use these relevant, familiar examples to illustrate how companies use strategies such as price discrimination, cost-plus pricing, and two-part tariffs.

## **Special Features:**

### A Real-World, Hands-on Approach to Learning Economics


#### Business Cases and An Inside Look News Articles

Each chapter-opening case provides a real-world context for learning, sparks students' interest in economics, and helps unify the chapter. The case describes an actual company facing a real situation. The company is integrated in the narrative, graphs, and pedagogical features of the chapter. Some of the chapter openers focus on the role of entrepreneurs in developing new products and bringing them to market. For example, Chapter 1 discusses Walter De Brouwer, the founder of Scanadu, which develops smart devices for health care; Chapter 2 discusses Elon Musk of Tesla Motors; and Chapter 13 discusses Steve Ells of Chipotle Mexican Grill. Here are a few examples of companies we discuss in the chapter openers:

- Tesla Motors (Chapter 2, "Trade-offs, Comparative Advantage, and the Market System")
- Apple (Chapter 3, "Where Prices Come From: The Interaction of Demand and Supply")
- Twitter (Chapter 8, "Firms, the Stock Market, and Corporate Governance")



An Inside Look is a two-page feature that shows students how to apply the concepts from the chapter to the analysis of a news article. The feature appears at the end of Chapters 1–4. An Inside Look feature presents an excerpt from an article, analysis of the article, a graph(s), and critical thinking questions. Additional articles are located on MyEconLab, where they are continuously updated.



#### **Economics in Your Life**

After the chapter-opening real-world business case, we have added a personal dimension to the chapter opener with a feature titled *Economics in Your Life*, which asks students to consider how economics affects their lives. The feature piques the interest of students and emphasizes the connection between the material they are learning and their experiences.

#### **Economics in Your Life**

#### Will You Buy a Smartphone or a Smartwatch?

You use your smartphone mainly to text, read e-mail, and keep track of your appointments. Your smartphone is old, though, and you are thinking of buying a new one ... or should you buy a smart-watch? What factors are most important in your decision: the features of a smartwatch versus a smartphone, or the relative prices of these products? If you know that you are soon going to get a raise at your job, would you be more likely to buy a smartwatch? As you read this chapter, try to answer these questions. You can check your answers against those we provide on **page 97** at the end of this chapter.

At the end of the chapter, we use the chapter concepts to answer the questions asked at the beginning of the chapter.


#### Continued from page 73

#### **Economics in Your Life**

#### Will You Buy a Smartphone or a Smartwatch?

At the beginning of this chapter, we asked you to consider how you might choose between buying a smartwatch and buying a smartphone. There are certain activities, such as watching YouTube or Netflix, that you can do on a smartphone but not on a smartwatch. There are other activities, such as tracking calories burned during a workout, that are probably easier to do on a smartwatch. If you can engage in the activities you like most on either device, then you probably consider the two devices to be close substitutes, and you are likely to buy the one with the lower price. Suppose that you are currently leaning toward buying a smartphone because its price is lower than the price of a comparable smartwatch. If an increase in your income would cause you to change your decision and buy the smartwatch, then the smartphone is an inferior good for you. The following are examples of the topics we cover in the Economics in Your Life feature:

- Will you buy a smartphone or a smartwatch? (Chapter 3, "Where Prices Come From: The Interaction of Demand and Supply")
- Is your take-home pay affected by what your employer spends on your health insur-• ance? (Chapter 7, "The Economics of Health Care")
- Can You Operate a Successful Restaurant? (Chapter 13, "Monopolistic Competition: The Competitive Model in a More Realistic Setting")



#### Solved Problems

Many students have great difficulty handling applied economics problems. We help students overcome this hurdle by including in each chapter two or three worked-out problems tied to select chapter-opening learning objectives. Our goals are to keep students focused on the main ideas of each chapter and give them a model of how to solve an economic problem by breaking it down step by step. Additional exercises in the end-of-chapter Problems and Applications section are tied to every Solved Problem.

Additional Solved Problems appear in the Instructor's Manuals. In addition, the Test Item Files include problems tied to the Solved Problems in the main book.

#### Don't Let This Happen to You

Remember: A Change in a Good's Price Does Not Cause the Demand or Supply Curve to Shift

Suppose a student is asked to draw a demand and supply graph to illustrate how an increase in the price of oranges would affect the market for apples, with other variables being constant. He draws the graph on the left and explains it as follows: "Because apples and oranges are substitutes, an increase in the price of oranges will cause an initial shift to the right in the demand curve for apples, from  $D_1$  to  $D_2$ . However, because this initial shift in the demand curve for apples results in a higher price for apples, P2, consumers will find apples less desirable, and the demand curve will shift to the left, from  $D_2$  to  $D_3$ , resulting in a final equilibrium price of P<sub>3</sub>." Do you agree or disagree with the student's analysis?

from  $D_2$  to  $D_3$ , will not take place. Changes in the price of a product do not result in shifts in the product's demand curve. Changes in the price of a product result only in movements along a demand curve.

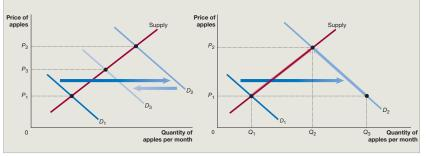
The graph on the right shows the correct analysis. The increase in the price of oranges causes the demand curve for apples to increase from  $D_1$  to  $D_2$ . At the original price,  $P_1$ , the increase in demand initially results in a shortage of apples equal to  $Q_3 - Q_1$ . But, as we have seen, a shortage causes the price to increase until the shortage is eliminated. In this case, the price will rise to  $P_2$ , where both the quantity demanded and the quantity supplied are equal to  $Q_2$ . Notice that the increase in price causes a decrease in the quantity demanded, from Q3 to Q2, but does not cause a decrease in demand.

Your Turn: Test your understanding by doing related

problems 4.13 and 4.14 on page 105 at the end of this chapte

You should disagree. The student has correctly understood that an increase in the price of oranges will cause

the demand curve for apples to shift to the right. But, the second demand curve shift the student describes,



#### Don't Let This Happen to You

We know from many years of teaching which concepts students find most difficult. Each chapter contains a box feature called Don't Let This Happen to You that alerts students to the most common pitfalls in that chapter's material. We follow up with a related question in the end-of-chapter Problems and Applications section.

#### Making the Connection

Each chapter includes two to four Making the Connection features that provide real-world reinforcement of key concepts and help students learn how to interpret what they read on the Web and in newspapers. Most Making the Connection features use relevant, stimulating, and provocative news stories focused on businesses and policy issues. One-third of them are new to this edition, and most others have been updated. Several discuss health care, which remains a pressing policy issue. Each Making the Connection has at least one supporting

end-of-chapter problem to allow students to test their understanding of the topic discussed.

#### Making the Connection MyEconLab Video

## Are Smartwatches Substitutes for Smartphones?

Two products are rarely perfect substitutes because consumers may find them more or less useful for some purposes. As Apple and

other firms began selling smartwatches, a key question they needed to answer was whether consumers considered smartwatches close substitutes for smartphones. You can use either a smartwatch or a smartphone to check the time, send a text, keep a list of appointments, or use a GPS map. But you need a smartphone if you want to surf the Web or watch a movie, while you are better off buying a smartwatch if you want to monitor your heartbeat or keep track of how many calories you are burning while exercising.

So smartwatches and smartphones are substitutes—but they aren't *perfect* substitutes. To correctly forecast sales and produce the correct quantity of smartwatches, firms that sell them need to evaluate how close substitutes consumers consider smartwatches and smartphones to be. Many people who might consider buying a smartwatch already own a smartphone. So the closer consumers consider the two products to be as substitutes, the less likely they are to buy a smartwatch in addition to a smartphone.

When Apple introduced the Apple Watch in 2015, sales were initially very strong, which would seem to indicate that many consumers believed that the unique features of the smartwatch made it worth buying, even if they owned a smartphone. Some analysts, though, wondered how large future sales would be after people who buy each new electronic device soon after it hits the market—early adopters—had made their purchases. One early reviewer of the Apple Watch noted that he was unsure "that I need this thing on my wrist every day." Similarly, the *Economist* magazine offered the opinion, "Apple seems unlikely to turn its watch into the next big must-have gadget. … People are unlikely to want to shell out … \$350 … for something with so few extra functions."

Other industry observers were more optimistic about the size of the market for smartwatches. Writing in the *Wall Street Journal*, one analyst argued that smartwatches performed several functions faster or more conveniently than smartphones. He concluded, "Billions of consumers who own a smartphone are likely to consider purchasing a smartwatch." Given these different evaluations, it wasn't surprising that forecasts of sales of the Apple Watch during its first year varied widely from 8 million to 41 million.

In the end, as with most new products, the success of smartwatches depends on whether consumers see them as filling a need that other products don't meet. In other words, the less close a substitute consumers believe smartwatches to be for smartphones, the more likely they are to buy a smartwatch.

Sources: Joshua Topolsky, "Apple Watch Review: You'll Want One, but You Don't Need One," bloomberg.com, April 8, 2015; "The Time Machine," *Economist*, March 9, 2015; and Daniel Matte and Kevin McCullagh, "Will Smartwatches Be a Hit?" Wall Street Journal, May 10, 2015.

Your Turn: Test your understanding by doing related problem 1.12 on page 101 at the end of this chapter.

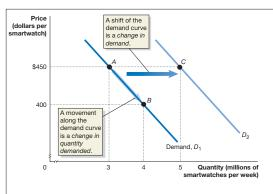
Is the smartwatch a hot new musthave gadget, even for people who already own a smartphone?

MyEconLab Study Plan

### **Graphs and Summary Tables**

Graphs are an indispensable part of a principles of economics course but are a major stumbling block for many students. Every chapter except Chapter 1 includes end-of-chapter problems that require students to draw, read, and interpret graphs. Interactive graphing exercises appear on the book's supporting Web site. We use four devices to help students read and interpret graphs:

- 1. Detailed captions
- 2. Boxed notes
- 3. Color-coded curves
- **4.** Summary tables with graphs (see pages 80 and 85 for examples)



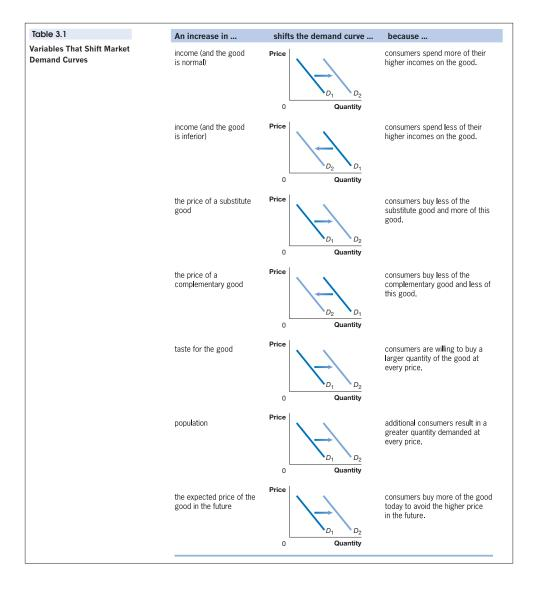
#### Figure 3.3 A Change in Demand versus a Change in Quantity Demanded If the price of smartwatches falls from \$450 to \$400, the result will be a movement along the demand curve from point A to point B—an increase in quantity demanded from 3 million to 4 million. If consumers' incomes increase, or if another factor changes that makes consumers want more of the product at every price, the demand curve will shift to the right—an increase in demand. In this case, the increase in demand from D<sub>1</sub> to D<sub>2</sub> causes the quantity of smartwatches demanded at a price of \$450 to increase from 3 million at point A to 5

million at point C.

MyEconLab Animation



#### P-10 PREFACE



## Review Questions and Problems and Applications— Grouped by Learning Objective to Improve Assessment

All end-of-chapter material—Summary, Review Questions, and Problems and Applications is grouped under learning objectives. The goals of this organization are to make it easier for instructors to assign problems based on learning objectives, both in the book and in MyEconLab, and to help students efficiently review material that they find difficult. If students have difficulty with a particular learning objective, an instructor can easily identify which end-of-chapter questions and problems support that objective and assign them as homework or discuss them in class. Every exercise in a chapter's Problems and Applications section is available in MyEconLab. Using MyEconLab, students can complete these and many other exercises online, get tutorial help, and receive instant feedback and assistance on exercises they answer incorrectly. Also, student learning will be enhanced by having the summary material and problems grouped together by learning objective, which will allow them to focus on the parts of the chapter they find most challenging. Each major section of the chapter, paired with a learning objective, has at least two review questions and three problems.

As in the previous editions, we include one or more end-of-chapter problems that test students' understanding of the content presented in the *Solved Problem*, *Making the Connection*, and *Don't Let This Happen to You* special features in the chapter. Instructors can cover a

feature in class and assign the corresponding problem for homework. The Test Item Files also include test questions that pertain to these special features.

#### **Real-Time Data Exercises**

Chapter 8 "Firms, the Stock Market, and Corporate Governance," includes four *Real-Time Data Exercises* that help students become familiar with a key data source, learn how to locate data, and develop skills in interpreting data. *Real-Time Data Analysis* (*RTDA*) *Exercises*, marked with **(a)**, allow students and instructors to use the very latest data from FRED.

## **Integrated Supplements**

The authors and Pearson have worked together to integrate the text, print, and media resources to make teaching and learning easier.

# **MyEconLab**

MyEconLab is a unique online course management, testing, and tutorial resource.

#### For the Instructor

Instructors can choose how much or how little time to spend setting up and using MyEcon-Lab. Here is a snapshot of what instructors are saying about MyEconLab:

MyEconLab offers [students] a way to practice every week. They receive immediate feedback and a feeling of personal attention. As a result, my teaching has become more targeted and efficient.—Kelly Blanchard, Purdue University

Students tell me that offering them MyEconLab is almost like offering them individual tutors.—Jefferson Edwards, Cypress Fairbanks College

MyEconLab's eText is great—particularly in that it helps offset the skyrocketing cost of textbooks. Naturally, students love that.—Doug Gehrke, Moraine Valley Community College

Each chapter contains two preloaded exercise sets that can be used to build an individualized study plan for each student. These study plan exercises contain tutorial resources, including instant feedback, links to the appropriate learning objective in the eText, pop-up definitions from the text, and step-by-step guided solutions, where appropriate. After the initial setup of the course by the instructor, student use of these materials requires no further instructor setup. The online grade book records each student's performance and time spent on the tests and study plan and generates reports by student or chapter.

Alternatively, instructors can fully customize MyEconLab to match their course exactly, including reading assignments, homework assignments, video assignments, current news assignments, and quizzes and tests. Assignable resources include:

- Preloaded exercise assignments sets for each chapter include the student tutorial resources mentioned earlier.
- Preloaded quizzes for each chapter are unique to the text and not repeated in the study plan or homework exercise sets.
- Study plan problems are similar to the end-of-chapter problems and numbered exactly as in the book to make assigning homework easier.
- Real-Time Data Analysis Exercises, marked with 🚱, allow students and instructors to use the very latest data from FRED. By completing the exercises, students become familiar

with a key data source, learn how to locate data, and develop skills in interpreting data. In the eText available in MyEconLab, select figures labeled MyEconLab Real-time Data allow students to display a pop-up graph updated with real-time data from FRED.

- Current News Exercises provide a turnkey way to assign gradable news-based exercises in MyEconLab. Each week, Pearson scours the news, finds a current microeconomics article and a current macroeconomics article, creates exercises around these news articles, and adds them to MyEconLab. Assigning and grading current news-based exercises that deal with the latest micro and macro events and policy issues has never been more convenient.
- *Experiments in MyEconLab* provide a fun and engaging way to promote active learning and mastery of important economic concepts. Pearson's Experiments program is flexible, easy-to-assign, auto-graded, and available in Single and Multiplayer versions. Single-player experiments allow your students to play against virtual players from anywhere at any time, as long as they have an Internet connection. Multiplayer experiments allow you to assign and manage a real-time experiment with your class. Pre- and post-questions for each experiment are available for assignment in MyEconLab. For a complete list of available experiments, visit www.myeconlab.com.
- Test Item File questions allow you to assign quizzes or homework that look just like your exams.
- Econ Exercise Builder allows you to build customized exercises. Exercises include multiple-choice, graph drawing, and free-response items, many of which are generated algorithmically so that each time a student works them, a different variation is presented. MyEconLab grades every problem type except essays—even problems with graphs. When working homework exercises, students receive immediate feedback, with links to additional learning tools.

#### **Customization and Communication**

MyEconLab in MyLab/Mastering provides additional optional customization and communication tools. Instructors who teach distance-learning courses or very large lecture sections find the MyLab/Mastering format useful because they can upload course documents and assignments, customize the order of chapters, and use communication features such as Document Sharing, Chat, ClassLive, and Discussion Board.

#### For the Student

MyEconLab puts students in control of their learning through a collection of testing, practice, and study tools tied to the online, interactive version of the textbook and other media resources. Here is a snapshot of what students are saying about MyEconLab:

- It was very useful because it had EVERYTHING, from practice exams to exercises to reading. Very helpful.—student, Northern Illinois University
- I would recommend taking the quizzes on MyEconLab because it gives you a true account of whether or not you understand the material.—student, Montana Tech
- It made me look through the book to find answers, so I did more reading.—student, Northern Illinois University

Students can study on their own or can complete assignments created by their instructor. In MyEconLab's structured environment, students practice what they learn, test their understanding, and pursue a personalized study plan generated from their performance on sample tests and from quizzes created by their instructors. In Homework or Study Plan mode, students have access to a wealth of tutorial features, including:

- Instant feedback on exercises that helps students understand and apply the concepts
- Links to the eText to promote reading of the text just when the student needs to revisit a concept or an explanation

- Step-by-step guided solutions that force students to break down a problem in much the same way an instructor would do during office hours
- Pop-up key term definitions from the eText to help students master the vocabulary of economics
- A graphing tool that is integrated into the various exercises to enable students to build and manipulate graphs to better understand how concepts, numbers, and graphs connect

#### Additional MyEconLab Tools

MyEconLab includes the following additional features:

- **Enhanced eText.** Students actively read and learn, and with more engagement than ever before, through embedded and auto-graded practice, real-time data-graph updates, animations, author videos, and more.
- **Print upgrade.** For students who wish to complete assignments in MyEconLab but read in print, Pearson offers registered MyEconLab users a loose-leaf version of the print text at a significant discount.
- **Glossary flashcards.** Every key term is available as a flashcard, allowing students to quiz themselves on vocabulary from one or more chapters at a time.

MyEconLab content has been created through the efforts of Chris Annala, State University of New York–Geneseo; Charles Baum, Middle Tennessee State University; Peggy Dalton, Frostburg State University; Carol Dole, Jacksonville University; David Foti, Lone Star College; Sarah Ghosh, University of Scranton; Satyajit Ghosh, University of Scranton; Melissa Honig, Pearson Education; Woo Jung, University of Colorado; Courtney Kamauf, Pearson Education; Chris Kauffman, University of Tennessee–Knoxville; Russell Kellogg, University of Colorado–Denver; Noel Lotz, Pearson Education; Katherine McCann, University of Delaware; Daniel Mizak, Frostburg State University; Christine Polek, University of Massachusetts–Boston; Mark Scanlan, Stephen F. Austin State University; Leonie L. Stone, State University of New York–Geneseo; and Bert G. Wheeler, Cedarville University.

### Other Resources for the Instructor

#### Instructor's Manuals

Edward Scahill of the University of Scranton prepared the *Instructor's Manual*, which includes chapter-by-chapter summaries, learning objectives, extended examples and class exercises, teaching outlines incorporating key terms and definitions, teaching tips, topics for class discussion, new *Solved Problems*, new *Making the Connection* features, and solutions to all review questions, problems, and real-time-data exercises in the book. The *Instructor's Manual* is available in print and for download from the Instructor's Resource Center (www. pearsonhighered.com/hubbard). The solutions to the end-of-chapter review questions and problems were prepared by the authors and Edward Scahill of the University of Scranton.

#### **Two Test Item Files**

Randy Methenitis of Richland College prepared Test Item File, which includes 4,000 multiplechoice, true/false, short-answer, and graphing questions. There are questions to support each key feature in the book. The Test Item File is available in print and for download from the Instructor's Resource Center (www.pearsonhighered.com/hubbard). Test questions are annotated with the following information:

- Difficulty—1 for straight recall, 2 for some analysis, 3 for complex analysis
- Type—multiple-choice, true/false, short-answer, essay

- Topic—the term or concept the question supports
- Learning outcome
- **AACSB** (see the description that follows)
- **Page number** in the text
- **Special feature in the main book**—chapter-opening business example, *Economics in* Your Life, Solved Problem, Making the Connection, and Don't Let This Happen to You

## The Association to Advance Collegiate Schools of Business (AACSB)

The Test Item File author has connected select questions to the general knowledge and skill guidelines found in the AACSB Assurance of Learning Standards.

#### What Is the AACSB?

The AACSB is a not-for-profit corporation of educational institutions, corporations, and other organizations devoted to the promotion and improvement of higher education in business administration and accounting. A collegiate institution offering degrees in business administration or accounting may volunteer for AACSB accreditation review. The AACSB makes initial accreditation decisions and conducts periodic reviews to promote continuous quality improvement in management education. Pearson Education is a proud member of the AACSB and is pleased to provide advice to help you apply AACSB Assurance of Learning Standards.

#### What Are AACSB Assurance of Learning Standards?

One of the criteria for AACSB accreditation is the quality of curricula. Although no specific courses are required, the AACSB expects a curriculum to include learning experiences in the following categories of Assurance of Learning Standards:

- Written and Oral Communication
- Ethical Understanding and Reasoning
- Analytical Thinking Skills
- Information Technology
- Diverse and Multicultural Work
- Reflective Thinking
- Application of Knowledge

Questions that test skills relevant to these standards are tagged with the appropriate standard. For example, a question testing the moral questions associated with externalities would receive the Ethical Understanding and Reasoning tag.

#### How Can Instructors Use the AACSB Tags?

Tagged questions help you measure whether students are grasping the course content that aligns with the AACSB guidelines noted earlier. This in turn may suggest enrichment activities or other educational experiences to help students achieve these skills.

#### TestGen

The computerized TestGen package allows instructors to customize, save, and generate classroom tests. The test program permits instructors to edit, add, or delete questions from the Test Item Files; analyze test results; and organize a database of tests and student results. This software allows for extensive flexibility and ease of use. It provides many options for organizing and displaying tests, along with search and sort features. The software and the Test Item Files can be downloaded from the Instructor's Resource Center (www.pearsonhighered.com/hubbard).

#### **PowerPoint Lecture Presentation**

Three sets of PowerPoint slides, prepared by Paul Holmes of Ashland University, are available:

- 1. A comprehensive set of PowerPoint slides can be used by instructors for class presentations or by students for lecture preview or review. These slides include all the graphs, tables, and equations in the textbook. Two versions are available—step-by-step mode, in which you can build graphs as you would on a blackboard, and automated mode, in which you use a single click per slide.
- 2. A comprehensive set of PowerPoint slides have Classroom Response Systems (CRS) questions built in so that instructors can incorporate CRS "clickers" into their classroom lectures. Instructors can download these PowerPoint presentations from the Instructor's Resource Center (www.pearsonhighered.com/hubbard).
- **3.** A student version of the PowerPoint slides is available as .pdf files. This version allows students to print the slides and bring them to class for note taking. Instructors can download these PowerPoint presentations from the Instructor's Resource Center (www.pearsonhighered.com/hubbard).

#### **Learning Catalytics**

Learning Catalytics is a "bring your own device" Web-based student engagement, assessment, and classroom intelligence system. This system generates classroom discussion, guides lectures, and promotes peer-to-peer learning with real-time analytics. Students can use any device to interact in the classroom, engage with content, and even draw and share graphs.

To learn more, ask your local Pearson representative or visit **www.learningcatalytics. com**.

#### **Digital Interactives**

Focused on a single core topic and organized in progressive levels, each interactive immerses students in an assignable and auto-graded activity. Digital Interactives are also engaging lecture tools for traditional, online, and hybrid courses, many incorporating real-time data, data displays, and analysis tools for rich classroom discussions.

#### Other Resources for the Student

In addition to MyEconLab, Pearson provides the following resources.

#### **Dynamic Study Modules**

With a focus on key topics, these modules work by continuously assessing student performance and activity in real time and, using data and analytics, provide personalized content to reinforce concepts that target each student's particular strengths and weaknesses.

#### **PowerPoint Slides**

For student use as a study aid or note-taking guide, PowerPoint slides, prepared by Paul Holmes of Ashland University, can be downloaded from MyEconLab or the Instructor's Resource Center and made available to students. The slides include:

- All graphs, tables, and equations in the text
- Figures in step-by-step mode and automated modes, using a single click per graph curve
- · End-of-chapter key terms with hyperlinks to relevant slides

## Accuracy Review Board and Reviewers

The guidance and recommendations of the following instructors helped us develop the revision plans for the sixth edition and the supplements package. While we could not incorporate every suggestion from every consultant board member, reviewer, or accuracy checker, we do thank each and every one of you and acknowledge that your feedback was indispensable in developing this text. We greatly appreciate your assistance in making this the best text it could be; you have helped teach a whole new generation of students about the exciting world of economics.

#### **Accuracy Review Board**

Our accuracy checkers did a particularly painstaking and thorough job of helping us proof the graphs, equations, and features of the text and supplements. We are grateful for their time and commitment:

Fatma Abdel-Raouf, Goldey-Beacom College Clare Battista, California Polytechnic State University Doris Bennett, Jacksonville State University Harry Ellis, University of North Texas Robert Gillette, University of Kentucky Edward T. Gullason, formerly, Dowling College Anthony Gyapong, Pennsylvania State University— Abington Randy Methenitis, Richland College Brian Rosario, University of California–Davis Edward Scahill, University of Scranton

#### **Reviewers**

The guidance and thoughtful recommendations of many instructors helped us develop and implement a revision plan that improved the book's content, enhanced the figures, and strengthened the assessment features. We extend special thanks to Edward Scahill of the University of Scranton for helping us revise the chapter openers and the solutions to the end-of-chapter questions and problems, to Randy Methenitis of Richland College for helping us revise the *An Inside Look* feature in Chapters 1–4, and to Fernando Quijano for creating all the figures in the book and supplements. We are grateful for the comments and many helpful suggestions received from the following reviewers:

Sindy Abadie, Southwest Tennessee Community College Olugbenga Ajilore, The University of Toledo Robert Berman, American University Benjamin Blair, Columbus State University William Browning, Florida Gulf Coast University Eliane P. Catilina, Graduate School USA Lisa Citron, Cascadia College Erik Craft, University of Richmond Eva Dziadula, University of Notre Dame Christi Esquivel, Navarro College Mary Flannery, University of Notre Dame Alan S. Fudge, Linn-Benton Community College Ward Hooker, Central Community College Michael Jones, University of Cincinnati Janice Kinghorn, Miami University Tom Lehman, Indiana Wesleyan University Svitlana Maksymenko, University of Pittsburgh Robin S. McCutcheon, Marshall University College of **Business** Charles Meyrick, Housatonic Community College Victoria Willis-Miller, Piedmont Technical College Fola Odebunmi, Cypress College Sheri Perez, College of Southern Nevada Mehul Rangwala, University of Phoenix Nicole L. Cornell Sadowski, York College of Pennsylvania Edward Scahill, University of Scranton Richard Lee Slotkin, Pasadena City College Ralph Sonenshine, American University Laura Storino, Rowan University John Tommasi, University of Massachusetts-Lowell Christopher Westley, Jacksonville State University Mark Witte, Northwestern University

## Previous Edition Class Testers, Accuracy Reviewers, and Consultants

#### **Class Testers**

We are grateful to both the instructors who class-tested manuscript of the first edition and their students for providing useful recommendations on how to make chapters more interesting, relevant, and comprehensive:

Charles A. Bennett, Gannon University Anne E. Bresnock, University of California–Los Angeles, and California State Polytechnic University-Pomona Linda Childs-Leatherbury, Lincoln University, Pennsylvania John Eastwood, Northern Arizona University David Eaton, Murray State University Paul Elgatian, St. Ambrose University Patricia A. Freeman, Jackson State University Robert Godby, University of Wyoming Frank Gunter, Lehigh University Ahmed Ispahani, University of LaVerne Brendan Kennelly, Lehigh University and National University of Ireland-Galway Ernest Massie, Franklin University Carol McDonough, University of Massachusetts-Lowell Shah Mehrabi, Montgomery College Sharon Ryan, University of Missouri-Columbia Bruce G. Webb, Gordon College Madelyn Young, Converse College Susan Zumas, Lehigh University

#### **Accuracy Review Boards**

We are grateful to the following accuracy checkers of the previous editions for their hard work on the book and supplements: Fatma Abdel-Raouf, Goldey-Beacom College Anne Alexander, University of Wyoming Mohammad Bajwa, Northampton Community College Cynthia Bansak, St. Lawrence University Hamid Bastin, Shippensburg University Kelly Hunt Blanchard, Purdue University Don Bumpass, Sam Houston State University Charles Callahan III, State University of New York-Brockport Mark S. Chester, Reading Area Community College Kenny Christianson, Binghamton University Ishita Edwards, Oxnard College Harold Elder, University of Alabama Harry Ellis, University of North Texas Can Erbil, Brandeis University Marc Fusaro, Arkansas Tech University

Sarah Ghosh, University of Scranton Robert Gillette, University of Kentucky Maria Giuili, Diablo Valley College Mark Gius, Quinnipiac University Robert Godby, University of Wyoming William L. Goffe, Pennsylvania State University Anthony Gyapong, Pennsylvania State University-Abington Travis Hayes, University of Tennessee-Chattanooga Carol Hogan, University of Michigan–Dearborn Anisul M. Islam, University of Houston-Downtown Aaron Jackson, Bentley College Nancy Jianakoplos, Colorado State University Thomas C. Kinnaman, Bucknell University Mary K. Knudson, University of Iowa Faik A. Koray, Louisiana State University Stephan Kroll, California State University-Sacramento Tony Lima, California State University–East Bay Randy Methenitis, Richland College Normal C. Miller, Miami University David Mitch, University of Maryland–Baltimore County James A. Moreno, Blinn College Michael Potepan, San Francisco State University Mary L. Pranzo, California State University-Fresno Fernando Quijano, Dickinson State University Matthew Rafferty, Quinnipiac University Ratha Ramoo, Diablo Valley College Jeff Reynolds, Northern Illinois University Brian Rosario, University of California-Davis Joseph M. Santos, South Dakota State University Edward Scahill, University of Scranton Mark V. Siegler, California State University-Sacramento Rachel Small, University of Colorado-Boulder Stephen Smith, Bakersfield College Rajeev Sooreea, Pennsylvania State University-Altoona Rebecca Stein, University of Pennsylvania Ed Steinberg, New York University Michael Stone, Quinnipiac University Arlena Sullivan, Jones County Junior College Wendine Thompson-Dawson, University of Utah Julianne Treme, University of North Carolina-Wilmington Robert Whaples, Wake Forest University

#### **Consultant Boards**

We received guidance from a dedicated consultant board during the development of the previous editions at several critical junctures. We relied on the board for input on content, figure treatment, and design:

Kate Antonovics, University of California–San Diego Robert Beekman, University of Tampa Valerie Bencivenga, University of Texas-Austin Kelly Blanchard, Purdue University Susan Dadres, Southern Methodist University Harry Ellis, Jr., University of North Texas Sherman T. Folland, Oakland University Robert Gillette, University of Kentucky Robert Godby, University of Wyoming William L. Goffe, Pennsylvania State University Jane S. Himarios, University of Texas-Arlington Donn M. Johnson, Quinnipiac University Mark Karscig, Central Missouri State University Jenny Minier, University of Kentucky David Mitch, University of Maryland–Baltimore County Nicholas Noble, Miami University Michael Potepan, San Francisco State University Matthew Rafferty, Quinnipiac University Helen Roberts, University of Illinois-Chicago Robert Rosenman, Washington State University Joseph M. Santos, South Dakota State University Stephen Snyder, University of Pittsburgh Martin C. Spechler, Indiana University–Purdue University Indianapolis Robert Whaples, Wake Forest University Jonathan B. Wight, University of Richmond

#### **Reviewers**

The guidance and recommendations of the following instructors helped us shape the previous editions.

#### ALABAMA

William P. Aldridge, University of Alabama Doris Bennett, Jacksonville State University Harold W. Elder, University of Alabama–Tuscaloosa Wanda Hudson, Alabama Southern Community College Keith D. Malone, University of North Alabama Edward Merkel, Troy University James L. Swofford, University of Southern Alabama

#### ARIZONA

Doug Conway, Mesa Community College John Eastwood, Northern Arizona University Price Fishback, University of Arizona Anne Williams, Gateway Community College

#### ARKANSAS

Jerry Crawford, Arkansas State University Marc Fusaro, Arkansas Tech University Randall Kesselring, Arkansas State University Dan Marburger, Arkansas State University

#### CALIFORNIA

Shawn Abbott, College of the Siskiyous Renatte Adler, San Diego State University Ercument Aksoy, Los Angeles Valley College Maneeza Aminy, Golden Gate University Kate Antonovics, University of California-San Diego Becca Arnold, Mesa College Asatar Bair, City College of San Francisco Diana Bajrami, College of Alameda Robert Bise, Orange Coast Community College Victor Brajer, California State University–Fullerton Anne E. Bresnock, University of California–Los Angeles, and California State Polytechnic University-Pomona David Brownstone, University of California-Irvine Maureen Burton, California State Polytechnic University-Pomona Annette Chamberlin, National College Anoshua Chaudhuri, San Francisco State University James G. Devine, Loyola Marymount University Jose Esteban, Palomar College Roger Frantz, San Diego State University Craig Gallet, California State University-Sacramento Andrew Gill, California State University-Fullerton Maria Giuili, Diablo Valley College Julie Gonzalez, University of California–Santa Cruz Lisa Grobar, California State University-Long Beach Steve Hamilton, California State University-Fullerton Dewey Heinsma, Mt. San Jacinto Community College Jessica Howell, California State University-Sacramento Greg Hunter, California State University-Pomona John Ifcher, Santa Clara University Ahmed Ispahani, University of LaVerne George A. Jouganatos, California State University-Sacramento Jonathan Kaplan, California State University-Sacramento Leland Kempe, California State University-Fresno Philip King, San Francisco State University Lori Kletzer, University of California, Santa Cruz Stephan Kroll, California State University-Sacramento David Lang, California State University-Sacramento Carsten Lange, California State Polytechnic University-Pomona Don Leet, California State University-Fresno Rose LeMont, Modesto Junior College Tony Lima, California State University-East Bay Solina Lindahl, California Polytechnic State University-San Luis Obispo Roger Mack, DeAnza College Michael Marlow, California Polytechnic State University Kristen Monaco, California State University-Long Beach W. Douglas Morgan, University of California, Santa Barbara Nivedita Mukherji, Oakland University Solomon Namala, Cerritos College Andrew Narwold, University of San Diego Hanna Paulson, West Los Angeles College Joseph M. Pogodzinksi, San Jose State University

- Michael J. Potepan, San Francisco State University Mary L. Pranzo, California State University-Fresno Sasha Radisich, Glendale Community College Ratha Ramoo, Diablo Valley College Scott J. Sambucci, California State University-East Bay Ariane Schauer, Marymount College Frederica Shockley, California State University-Chico Mark Siegler, California State University–Sacramento Jonathan Silberman, Oakland University Lisa Simon, California Polytechnic State University-San Louis Obispo Stephen Smith, Bakersfield College Rodney B. Swanson, University of California-Los Angeles Martha Stuffler, Irvine Valley College Lea Templer, College of the Canyons Kristin A. Van Gaasbeck, California State University-Sacramento Va Nee Van Vleck, California State University-Fresno Michael Visser, Sonoma State University Steven Yamarik, California State University-Long Beach Guy Yamashiro, California State University-Long Beach Kevin Young, Diablo Valley College
- Anthony Zambelli, Cuyamaca College

#### COLORADO

Mohammed Akacem, Metropolitan State College of Denver

Rhonda Corman, University of Northern Colorado Dale DeBoer, University of Colorado–Colorado Springs Debbie Evercloud, University of Colorado–Denver Karen Gebhardt, Colorado State University Scott Houser, Colorado School of Mines Murat Iyigun, University of Colorado at Boulder Nancy Jianakoplos, Colorado State University Jay Kaplan, University of Colorado–Boulder William G. Mertens, University of Colorado–Boulder Rachael Small, University of Colorado–Boulder Stephen Weiler, Colorado State University

#### CONNECTICUT

Christopher P. Ball, Quinnipiac University Mark Gius, Quinnipiac University Mark Jablonowski, University of Hartford Donn M. Johnson, Quinnipiac University Robert Martel, University of Connecticut Judith Mills, Southern Connecticut State University Matthew Rafferty, Quinnipiac University Christian Zimmermann, University of Connecticut

#### DELAWARE

Fatma Abdel-Raouf, Goldey-Beacom College Ali Ataiifar, Delaware County Community College Andrew T. Hill, University of Delaware

#### **FLORIDA**

Frank Albritton, Seminole State College Herman Baine, Broward Community College Robert L. Beekman, University of Tampa Eric P. Chiang, Florida Atlantic University Martine Duchatelet, Barry University Hadley Hartman, Santa Fe Community College Richard Hawkins, University of West Florida Brad Kamp, University of South Florida Brian Kench, University of Tampa Carrie B. Kerekes, Florida Gulf Coast University Thomas McCaleb, Florida State University Barbara A. Moore, University of Central Florida Augustine Nelson, University of Miami Jamie Ortiz, Florida Atlantic University Deborah Paige, Santa Fe Community College Robert Pennington, University of Central Florida Bob Potter, University of Central Florida Jerry Schwartz, Broward Community College–North William Stronge, Florida Atlantic University Nora Underwood, University of Central Florida Zhiguang Wang, Florida International University Joan Wiggenhorn, Barry University

#### **GEORGIA**

Greg Brock, Georgia Southern University Donna Fisher, Georgia Southern University Shelby Frost, Georgia State University John King, Georgia Southern University Constantin Ogloblin, Georgia Southern University Dr. Greg Okoro, Georgia Perimeter College–Clarkston Michael Reksulak, Georgia Southern University Bill Yang, Georgia Southern University

#### IDAHO

Cynthia Hill, Idaho State University Don Holley, Boise State University Tesa Stegner, Idaho State University

#### ILLINOIS

Teshome Abebe, Eastern Illinois University Ali Akarca, University of Illinois–Chicago Zsolt Becsi, Southern Illinois University–Carbondale James Bruehler, Eastern Illinois University Louis Cain, Loyola University and Northwestern University

Rosa Lea Danielson, College of DuPage Kevin Dunagan, Oakton Community College Scott Gilbert, Southern Illinois University Rajeev K. Goel, Illinois State University David Gordon, Illinois Valley Community College Alan Grant, Eastern Illinois University Rik Hafer, Southern Illinois University–Edwardsville Alice Melkumian, Western Illinois University Christopher Mushrush, Illinois State University Jeff Reynolds, Northern Illinois University Helen Roberts, University of Illinois–Chicago Thomas R. Sadler, Western Illinois University Eric Schulz, Northwestern University Dennis Shannon, Southwestern Illinois College

Charles Sicotte, Rock Valley Community College Neil T. Skaggs, Illinois State University Kevin Sylwester, Southern Illinois University-Carbondale Wendine Thompson-Dawson, Monmouth College Tara Westerhold, Western Illinois University Mark Witte, Northwestern University Laurie Wolff, Southern Illinois University–Carbondale Paula Worthington, Northwestern University **INDIANA** Kelly Blanchard, Purdue University Cecil Bohanon, Ball State University Kirk Doran, University of Notre Dame Thomas Gresik, University of Notre Dame Robert B. Harris, Indiana University-Purdue University Indianapolis Fred Herschede, Indiana University-South Bend Abraham Mathew, Indiana University–Purdue University Indianapolis John Pomery, Purdue University Curtis Price, University of Southern Indiana Rob Rude, Ivy Tech Community College James K. Self, Indiana University-Bloomington Esther-Mirjam Sent, University of Notre Dame Virginia Shingleton, Valparaiso University Martin C. Spechler, Indiana University-Purdue University Indianapolis Arun K. Srinivasan, Indiana University–Southeast Campus Geetha Suresh, Purdue University

#### **IOWA**

Terry Alexander, Iowa State University Paul Elgatian, St. Ambrose University Jennifer Fuhrman, University of Iowa Ken McCormick, University of Northern Iowa Andy Schuchart, Iowa Central Community College John Solow, University of Iowa Jonathan Warner, Dordt College

#### **KANSAS**

Guatam Bhattacharya, University of Kansas Amanda Freeman, Kansas State University Dipak Ghosh, Emporia State University Alan Grant, Baker University Wayne Oberle, St. Ambrose University Jodi Messer Pelkowski, Wichita State University Martin Perline, Wichita State University Joel Potter, Kansas State University Joshua Rosenbloom, University of Kansas Shane Sanders, Kansas State University Dosse Toulaboe, Fort Hays State University Bhavneet Walia, Kansas State University

#### **KENTUCKY**

Tom Cate, Northern Kentucky University Nan-Ting Chou, University of Louisville David Eaton, Murray State University

Ann Eike, University of Kentucky Robert Gillette, University of Kentucky Barry Haworth, University of Louisville Gail Hoyt, University of Kentucky Donna Ingram, Eastern Kentucky University Waithaka Iraki, Kentucky State University Hak Youn Kim, Western Kentucky University Martin Milkman, Murray State University Jenny Minier, University of Kentucky David Shideler, Murray State University John Vahaly, University of Louisville

#### LOUISIANA

Lara Gardner, Southeastern Louisiana University Jay Johnson, Southeastern Louisiana University Faik Koray, Louisiana State University Paul Nelson, University of Louisiana-Monroe Sung Chul No, Southern University and A&M College Tammy Parker, University of Louisiana-Monroe Wesley A. Payne, Delgado Community College Nancy Rumore, University of Louisiana at Lafayette

#### MARYLAND

Carey Borkoski, Anne Arundel Community College Kathleen A. Carroll, University of Maryland-Baltimore County Jill Caviglia-Harris, Salisbury University Dustin Chambers, Salisbury University

Karl Einolf, Mount Saint Mary's University Marsha Goldfarb, University of Maryland-Baltimore City Bruce Madariaga, Montgomery College Shah Mehrabi, Montgomery College Gretchen Mester, Anne Arundel Community College David Mitch, University of Maryland-Baltimore County John Neri, University of Maryland Henry Terrell, University of Maryland

#### **MASSACHUSETTS**

William L. Casey, Jr., Babson College Arthur Schiller Casimir, Western New England College Michael Enz, Western New England College Can Erbil, Brandeis University Lou Foglia, Suffolk University Gerald Friedman, University of Massachusetts Todd Idson, Boston University Aaron Jackson, Bentley College Russell A. Janis, University of Massachusetts-Amherst Anthony Laramie, Merrimack College Carol McDonough, University of Massachusetts-Lowell William O'Brien, Worcester State College Ahmad Saranjam, Bridgewater State College Howard Shore, Bentley College Janet Thomas, Bentley College Gregory H. Wassall, Northeastern University Bruce G. Webb, Gordon College Gilbert Wolpe, Newbury College Jay Zagorsky, Boston University

#### **MICHIGAN**

Eric Beckman, Delta College Jared Boyd, Henry Ford Community College Victor Claar, Hope College Dr. Sonia Dalmia, Grand Valley State University Daniel Giedeman, Grand Valley State University Allen C. Goodman, Wayne State University Steven Hayworth, Eastern Michigan University Gregg Heidebrink, Washtenaw Community College Carol Hogan, University of Michigan-Dearborn Marek Kolar, Delta College Susan J. Linz, Michigan State University James Luke, Lansing Community College Ilir Miteza, University of Michigan-Dearborn John Nader, Grand Valley State University Norman P. Obst, Michigan State University Laudo M. Ogura, Grand Valley State University Robert J. Rossana, Wayne State University Michael J. Ryan, Western Michigan University Charles A. Stull, Kalamazoo College Michael J. Twomey, University of Michigan-Dearborn Mark Wheeler, Western Michigan University Wendy Wysocki, Monroe County Community College

#### **MINNESOTA**

Mary Edwards, Saint Cloud State University Phillip J. Grossman, Saint Cloud State University Monica Hartman, University of St. Thomas Matthew Hyle, Winona State University David J. O'Hara, Metropolitan State University– Minneapolis

Kwang Woo (Ken) Park, Minnesota State University– Mankato

Artatrana Ratha, Saint Cloud State University Ken Rebeck, Saint Cloud State University Katherine Schmeiser, University of Minnesota

#### **MISSISSIPPI**

Becky Campbell, Mississippi State University Randall Campbell, Mississippi State University Patricia A. Freeman, Jackson State University Arlena Sullivan, Jones County Junior College

#### **MISSOURI**

Chris Azevedo, University of Central Missouri Ariel Belasen, Saint Louis University Catherine Chambers, University of Central Missouri Paul Chambers, University of Central Missouri Kermit Clay, Ozarks Technical Community College Ben Collier, Northwest Missouri State University John R. Crooker, University of Central Missouri Jo Durr, Southwest Missouri State University Julie H. Gallaway, Southwest Missouri State University Terrel Gallaway, Southwest Missouri State University Mark Karscig, Central Missouri State University Nicholas D. Peppes, Saint Louis Community College– Forest Park Steven T. Petty, College of the Ozarks Sharon Ryan, University of Missouri–Columbia Ben Young, University of Missouri–Kansas City

#### MONTANA

Agnieszka Bielinska-Kwapisz, Montana State University– Bozeman

Jeff Bookwalter, University of Montana–Missoula NEBRASKA

John Dogbey, University of Nebraska–Omaha Allan Jenkins, University of Nebraska–Kearney James Knudsen, Creighton University Craig MacPhee, University of Nebraska–Lincoln Kim Sosin, University of Nebraska–Omaha Mark E. Wohar, University of Nebraska–Omaha

#### **NEVADA**

Michael H. Lampert, Truckee Meadows Community College

Bernard Malamud, University of Nevada–Las Vegas Bill Robinson, University of Nevada–Las Vegas

#### **NEW HAMPSHIRE**

Evelyn Gick, Dartmouth College Neil Niman, University of New Hampshire

#### NEW JERSEY

Len Anyanwu, Union County College Maharuk Bhiladwalla, Rutgers University–New Brunswick Giuliana Campanelli-Andreopoulos, William Paterson University Gary Gigliotti, Rutgers University–New Brunswick John Graham, Rutgers University–Newark Berch Haroian, William Paterson University Paul Harris, Camden County College Jeff Rubin, Rutgers University Henry Ryder, Gloucester County College Donna Thompson, Brookdale Community College **NEW MEXICO** Donald Coes, University of New Mexico

Kate Krause, University of New Mexico Curt Shepherd, University of New Mexico

#### **NEW YORK**

Seemi Ahmad, Dutchess Community College Chris Annala, State University of New York–Geneseo Erol Balkan, Hamilton College John Bockino, Suffolk County Community College– Ammerman Charles Callahan III, State University of New York– Brockport Michael Carew, Baruch College Sean Corcoran, New York University Ranjit S. Dighe, City University of New York–Bronx Community College Debra Dwyer, Stony Brook University Glenn Gerstner, Saint John's University–Queens Susan Glanz, Saint John's University–Queens

Wayne A. Grove, LeMoyne College Nancy Howe, Hudson Valley Community College Christopher Inya, Monroe Community College Ghassan Karam, Pace University Clifford Kern, State University of New York-Binghamton Mary Lesser, Iona College Anna Musatti, Columbia University Theodore Muzio, St. John's University, New York Emre Ozsoz, Fashion Institute of Technology Howard Ross, Baruch College Ed Steinberg, New York University Leonie Stone, State University of New York-Geneseo Ganti Subrahmanyam, University of Buffalo Jogindar S. Uppal, State University of New York-Albany Susan Wolcott, Binghamton University **NORTH CAROLINA** Rita Balaban, University of North Carolina Otilia Boldea, North Carolina State University Robert Burrus, University of North Carolina-Wilmington Lee A. Craig, North Carolina State University Alexander Deshkovski, North Carolina Central University Kathleen Dorsainvil, Winston-Salem State University Lydia Gan, School of Business, University of North Carolina-Pembroke Michael Goode, Central Piedmont Community College Salih Hakeem, North Carolina Central University Melissa Hendrickson, North Carolina State University Haiyong Liu, East Carolina University Kosmas Marinakis, North Carolina State University Todd McFall, Wake Forest University Shahriar Mostashari, Campbell University Jonathan Phillips, North Carolina State University Bobby Puryear, North Carolina State University Jeff Sarbaum, University of North Carolina–Greensboro Peter Schuhmann, University of North Carolina-Wilmington Robert Shoffner, Central Piedmont Community College Catherine Skura, Sandhills Community College Carol Stivender, University of North Carolina-Charlotte Vera Tabakova, East Carolina University Eric Taylor, Central Piedmont Community College Julianne Treme, University of North Carolina-Wilmington Hui-Kuan Tseng, University of North Carolina at Charlotte Robert Whaples, Wake Forest University John Whitehead, Appalachian State University Gary W. Zinn, East Carolina University Rick Zuber, University of North Carolina at Charlotte

#### OHIO

John P. Blair, Wright State University Bolong Cao, Ohio University–Athens Kyongwook Choi, Ohio University James D'Angelo, University of Cincinnati Darlene DeVera, Miami University Rudy Fichtenbaum, Wright State University Tim Fuerst, Bowling Green University Harley Gill, Ohio State University Leroy Gill, Ohio State University Steven Heubeck, Ohio State University Daniel Horton, Cleveland State University Kristen Keith, University of Toledo Jean Kujawa, Lourdes College Ernest Massie, Franklin University Ida A. Mirzaie, Ohio State University Jay Mutter, University of Akron Mike Nelson, University of Akron Nicholas Noble, Miami University Dennis C. O'Neill, University of Cincinnati Joseph Palardy, Youngstown State University Charles Reichheld, Cuyahoga Community College Teresa Riley, Youngstown State University Rochelle Ruffer, Youngstown State University Kate Sheppard, University of Akron Richard Stratton, University of Akron Albert Sumell, Youngstown State University Steve Szheghi, Wilmington College Melissa Thomasson, Miami University Yaqin Wang, Youngstown State University Bert Wheeler, Cedarville University Kathryn Wilson, Kent State University Sourushe Zandvakili, University of Cincinnati

#### **OKLAHOMA**

David Hudgins, University of Oklahoma Bill McLean, Oklahoma State University Denny Myers, Oklahoma City Community College Ed Price, Oklahoma State University Abdulhamid Sukar, Cameron University Zhen Zhu, University of Central Oklahoma

#### OREGON

Bill Burrows, Lane Community College
Tom Carroll, Central Oregon Community College
Tim Duy, University of Oregon
B. Starr McMullen, Oregon State University
Ted Scheinman, Mount Hood Community College
Larry Singell, University of Oregon
Ayca Tekin-Koru, Oregon State University

#### PENNSYLVANIA

Bradley Andrew, Juniata College Mohammad Bajwa, Northampton Community College Gustavo Barboza, Mercyhurst College Charles A. Bennett, Gannon University Cynthia Benzing, West Chester University Howard Bodenhorn, Lafayette College Milica Bookman, St. Joseph's University Robert Brooker, Gannon University Eric Brucker, Widener University Shirley Cassing, University of Pittsburgh Linda Childs-Leatherbury, Lincoln University Scott J. Dressler, Villanova University Satyajit Ghosh, University of Scranton William L. Goffe, Pennsylvania State University Anthony Gyapong, Pennsylvania State University-Abington Mehdi Haririan, Bloomsburg University Andrew Hill, Federal Reserve Bank of Philadelphia Steven Husted, University of Pittsburgh James Jozefowicz, Indiana University of Pennsylvania Stephanie Jozefowicz, Indiana University of Pennsylvania Nicholas Karatjas, Indiana University of Pennsylvania Mary Kelly, Villanova University Brendan Kennelly, Lehigh University Thomas C. Kinnaman, Bucknell University Christopher Magee, Bucknell University Katherine McCann. Penn State Judy McDonald, Lehigh University Ranganath Murthy, Bucknell University Hong V. Nguyen, University of Scranton Cristian Pardo, Saint Joseph's University Iordanis Petsas, University of Scranton Denis Raihall, West Chester University Adam Renhoff, Drexel University Nicole Sadowski, York College of Pennsylvania Edward Scahill, University of Scranton Ken Slavsman, York College of Pennsylvania Rajeev Sooreea, Pennsylvania State University-Altoona Rebecca Stein, University of Pennsylvania Sandra Trejos, Clarion University Peter Zaleski, Villanova University Ann Zech, Saint Joseph's University Lei Zhu, West Chester University Susan Zumas, Lehigh University

#### **RHODE ISLAND**

Jongsung Kim, Bryant University Leonard Lardaro, University of Rhode Island Nazma Latif-Zaman, Providence College

#### SOUTH CAROLINA

Calvin Blackwell, College of Charleston Ward Hooker, Orangeburg–Calhoun Technical College Woodrow W. Hughes, Jr., Converse College John McArthur, Wofford College Chad Turner, Clemson University Madelyn Young, Converse College

#### **SOUTH DAKOTA**

Joseph M. Santos, South Dakota State University Jason Zimmerman, South Dakota State University

#### TENNESSEE

Sindy Abadie, Southwest Tennessee Community College Charles Baum, Middle Tennessee State University John Brassel, Southwest Tennessee Community College Bichaka Fayissa, Middle Tennessee State University Michael J. Gootzeit, University of Memphis Travis Hayes, University of Tennessee–Chattanooga Christopher C. Klein, Middle Tennessee State University Leila Pratt, University of Tennessee at Chattanooga Millicent Sites, Carson-Newman College

#### **TEXAS**

Carlos Aguilar, El Paso Community College Rashid Al-Hmoud, Texas Tech University William Beaty, Tarleton State University Klaus Becker, Texas Tech University Alex Brown, Texas A&M University Jack A. Bucco, Austin Community College-Northridge and Saint Edward's University Don Bumpass, Sam Houston State University Marilyn M. Butler, Sam Houston State University Mike Cohick, Collin County Community College Cesar Corredor, Texas A&M University Steven Craig, University of Houston Patrick Crowley, Texas A&M University-Corpus Christi Richard Croxdale, Austin Community College Susan Dadres, Southern Methodist University David Davenport, McLennan Community College Harry Ellis, Jr., University of North Texas Paul Emberton, Texas State University Diego Escobari, Texas A&M University Nicholas Feltovich, University of Houston-Main Charles Harold Fifield, Baylor University Jamal G. Husein, Angelo State University Mark Frank, Sam Houston State University Alejandro Gelves, Midwestern State University Edgar Ghossoub, University of Texas-San Antonio Richard Gosselin, Houston Community College-Central Sheila Amin Gutierrez de Pineres, University of Texas-Dallas Tina J. Harvell, Blinn College–Bryan Campus James W. Henderson, Baylor University Jane S. Himarios, University of Texas-Arlington James Holcomb, University of Texas-El Paso Jamal Husein, Angelo State University Ansul Islam, University of Houston–Downtown Karen Johnson, Baylor University Kathy Kelly, University of Texas-Arlington Thomas Kemp, Tarrant County College–Northwest

Jim Lee, Texas A&M University–Corpus Christi Ronnie W. Liggett, University of Texas–Arlington

James Mbata, Houston Community College Kimberly Mencken, Baylor University

Randy Methenitis, Richland College

Camille Nelson, Texas A&M University

Michael Nelson, Texas A&M University

Carl Montano, Lamar University

James Moreno, Blinn College

Akbar Marvasti, University of Houston–Downtown

Charles Newton, Houston Community College– Southwest College John Pisciotta, Baylor University Shofiqur Rahman, University of Texas–El Paso Sara Saderion, Houston Community College–Southwest

College

George E. Samuels, Sam Houston State University David Schutte, Mountain View College Ivan Tasic, Texas A&M University David Torres, University of Texas–El Paso Ross vanWassenhove, University of Houston Roger Wehr, University of Texas–Arlington Jim Wollscheid, Texas A&M University–Kingsville J. Christopher Wreh, North Central Texas College David W. Yoskowitz, Texas A&M University–Corpus Christi

Inske Zandvliet, Brookhaven College

#### UTAH

Chris Fawson, Utah State University Lowell Glenn, Utah Valley State College Aric Krause, Westminster College Arden Pope, Brigham Young University

#### VERMONT

Nancy Brooks, University of Vermont VIRGINIA

Lee Badgett, Virginia Military Institute Lee A. Coppock, University of Virginia Janelle Davenport, Hampton University Philip Heap, James Madison University George E. Hoffer, Virginia Commonwealth University Oleg Korenok, Virginia Commonwealth University Larry Landrum, Virginia Western Community College Frances Lea, Germanna Community College Carrie Meyer, George Mason University John Min, Northern Virginia Community College Eugene Bempong Nyantakyi, West Virginia University James Roberts, Tidewater Community College–Virginia Beach Robert Rycroft, University of Mary Washington Araine A. Schauer, Mary Mount College Sarah Stafford, The College of William & Mary Bob Subrick, James Madison University Susanne Toney, Hampton University Michelle Vachris, Christopher Newport University James Wetzel, Virginia Commonwealth University George Zestos, Christopher Newport University

#### WASHINGTON

Genevieve Briand, Washington State University Andrew Ewing, University of Washington Stacey Jones, Seattle University Dean Peterson, Seattle University Robert Rosenman, Washington State University

#### **WEST VIRGINIA**

Jacqueline Agesa, Marshall University Richard Agesa, Marshall University

#### WISCONSIN

Peng Huang, Ripon College Marina Karabelas, Milwaukee Area Technical College Elizabeth Sawyer Kelly, University of Wisconsin– Madison Pascal Ngoboka, University of Wisconsin–River Falls Kevin Quinn, St. Norbert College John R. Stoll, University of Wisconsin–Green Bay

#### WYOMING

Robert Godby, University of Wyoming

#### DISTRICT OF COLUMBIA

Leon Battista, American Enterprise Institute Michael Bradley, George Washington University Colleen M. Callahan, American University Robert Feinberg, American University Walter Park, American University

#### INTERNATIONAL

Minh Quang Dao, Carleton University–Ottawa, Canada

## A Word of Thanks

Once again, we benefited greatly from the dedication and professionalism of the Pearson Economics team. Executive Editor David Alexander's energy and support were indispensable. David helped mold the presentation and provided words of encouragement whenever our energy flagged. Executive Development Editor Lena Buonanno worked tirelessly to ensure that this text was as good as it could be and to coordinate the many moving parts involved in a project of this magnitude. This new edition posed particular challenges, and we remain astonished at the amount of time, energy, and unfailing good humor she brings to this project. As we worked on the first edition, former Director of Key Markets David Theisen provided invaluable insight into how best to structure a principles text. His advice helped shape nearly every chapter. Lindsey Sloan managed all aspects of the media resources and helped keep both them and the print book on schedule. Carla Thompson managed the entire production process, and Sarah Dumouchelle managed the extensive supplement package that accompanies the book. Carla Thompson and Jonathan Boylan turned our manuscript pages into a beautiful published book. Editorial Assistant Michelle Zeng assisted the team in completing several tasks to help produce both the media resources and the book. We received excellent research assistance on this and previous editions from Dante DeAntonio, Ed Timmons, Matthew Saboe, David Van Der Goes, and Jason Hockenberry. We thank Elisa Adams, Pam Smith, Elena Zeller, Jennifer Brailsford, Lindsay K. Clark, Debroah Crowell, Ellen Vandevort Wolf, and Cindy O'Brien for their careful proofreading of first- and second-round page proofs. Over all editions of our books, we received helpful feedback and recommendations from Lehigh University faculty colleagues Frank R. Gunter, Thomas J. Hyclak, and Robert J. Thornton.

As instructors, we recognize how important it is for students to view graphs that are clear and accessible. We are fortunate to have Fernando Quijano render all the figures in our books and also our supplements. Market feedback on the figures continues to be positive. We extend our thanks to Fernando not only for collaborating with us and creating the best figures possible but also for his patience with our demanding schedule.

This sixth edition has several media components, which required skilled and patient creators and developers. We extend special thanks to Andy Taylor of Hodja Media for preparing the video clips and to Paul Graf of the University of Indiana–Bloomington for preparing the graph animations. These videos and animations are an important part of our revision.

A good part of the burden of a project of this magnitude is borne by our families. We appreciate the patience, support, and encouragement of our wives and children.

# CHAPTER

### Chapter Outline and Learning Objectives

1.1 Three Key Economic Ideas, page 4

Explain these three key economic ideas: People are rational; people respond to economic incentives; and optimal decisions are made at the margin.

#### 1.2 The Economic Problem That Every Society Must Solve, page 8

Discuss how an economy answers these questions: What goods and services will be produced? How will the goods and services be produced? Who will receive the goods and services produced?

#### **1.3 Economic Models,**

page 12 Describe the role of models in economic analysis.

## 1.4 Microeconomics and Macroeconomics,

page 17 Distinguish between microeconomics and macroeconomics.

#### 1.5 A Preview of Important

**Economic Terms,** page 17 Define important economic terms.

#### **Appendix: Using Graphs and**

Formulas, page 27 Use graphs and formulas to analyze economic situations.

## **Economics:** Foundations and Models



#### Will Smart Devices Revolutionize Health Care?

If you get sick, your doctor may send you to a hospital or clinic for a series of tests. You'll need to schedule an appointment, travel to the clinic, and spend time in a waiting room. Depending on your medical insurance, you'll also need to pay for the tests. But what if you had an inexpensive smart device that would allow you to test yourself at home and send the results to your doctor? Walter De Brouwer is a Belgian-born entrepreneur who worked in various industries, including telecommunications and publishing. When his son was badly injured in a fall, De Brouwer was inspired to create such a smart device. His California-based firm, Scanadu, developed the Scout, a small disk that when pressed against the side of your head can record your blood pressure, heart rate, and temperature. According to the firm's advertising, the Scout allows you to "Check your health as easily as your e-mail." Some people have compared the Scout to the Tricorder medical device from the Star Trek TV series.

Scanadu is not alone in developing new consumer medical devices. The Apple Watch monitors your heart rate, as well as how much exercise you've performed and how many calories you've burned; OraSure sells a home HIV test; and Alivecor sells a device that can be attached to a smartphone and allows people with heart problems to perform their own electrocardiograms.

These firms are reacting to several trends: Many people have become more

health conscious; as the population ages, more people are experiencing medical problems; and technological progress has made it possible for small electronic devices, including smartwatches and smartphones, to monitor blood pressure and perform other tasks. These firms are responding to changing economic incentives. As we will see, the market system provides firms with the incentive and the resources to both create new goods and services and improve existing goods and services. The result is an ever-increasing standard of living for the average person.

Over time, as technology, consumer demand, and government policies change, the market system enables the flow of resources out of some industries and into others. For instance, in the United States resources have been flowing out of the production of manufactured goods such as steel, shoes, and furniture and into the production of services, including medical services. In fact, health care has been the most rapidly expanding sector of the U.S. economy.

**AN INSIDE LOOK** on **page 20** explores how Google is adding to its growing list of technological innovations by developing smart contact lenses to help patients manage diabetes.

Sources: Timothy Hay, "Gadgets Bring Diagnostics into the Home," *Wall Street Journal*, April 27, 2015; Jacopo Prisco, "Scanadu: The Medical Tricorder from *Star Trek* Is Here," cnn.com, February 11, 2015; and Peter Andrey Smith, "Zombies, Workout Music and Baby Trackers: Health Tech for Everyone," *New York Times*, March 10, 2014.

#### **Economics in Your Life**

#### Will There Be Plenty of Jobs Available in the Health Care Industry?

The U.S. Health Resources and Services Administration (HRSA) forecasts that there will be 866,400 doctors in the United States in 2020. The HRSA also forecasts that by 2020 the country will need 922,000 doctors. In other words, this federal government agency forecasts that there will be a *shortage* of about 55,600 doctors in 2020. The U.S. Bureau of Labor Statistics forecasts that 13 of the 20 fastest-growing occupations over the next 10 years will be in the medical field. But the availability of these jobs depends on the reliability of the forecasts. What is the basis for these forecasts and how reliable are they? As you read this chapter, try to answer this question. You can check your answer against the one we provide on **page 19** at the end of this chapter.

n this book, we use economics to answer questions such as the following:

- What determines the prices of smartwatches?
- Why have health care costs risen so rapidly?
- Why do firms engage in international trade, and how do government policies affect international trade?
- Why does the government control the prices of some goods and services, and what are the effects of those controls?

Economists do not always agree on the answers to every question, and there are lively debates on some issues. Because new problems and issues are constantly arising, economists are always developing new methods to analyze economic questions.

All the topics we discuss in this book illustrate a basic fact of life: To attain our goals, we must make choices. We must make choices because we live in a world of **scarcity**, which means that although our wants are *unlimited*, the resources available to fulfill those wants are *limited*. You might want to own a BMW and spend each summer vacationing at five-star European hotels, but unless Bill Gates is a close and generous relative, you probably lack the funds to fulfill these wants. Every day, you make choices as you spend your limited income on the many goods and services available. The finite amount of time you have also limits your ability to attain your goals. If you spend an hour studying for your economics midterm, you have one hour less to study for your history midterm. Firms and the government are in the same situation as you: They must also attain their goals with limited resources. **Economics** is the study of the choices consumers, business managers, and government officials make to attain their goals, given their scarce resources.

We begin this chapter by discussing three important economic ideas that we will return to many times in the following chapters: *People are rational, people respond to economic incentives,* and optimal decisions are made at the margin. Then, we consider the three fundamental questions that any economy must answer: *What* goods and services will be produced? *How* will the goods and services be produced? and *Who* will receive the goods and services produced? Next, we consider the role of *economic models* in analyzing economic issues. **Economic models** are simplified versions of reality used to analyze real-world economic situations. We will explore why economists use models and how they construct them. Finally, we will discuss the difference between microeconomics and macroeconomics, and we will preview some important economic terms.

#### Three Key Economic Ideas

LEARNING OBJECTIVE: Explain these three key economic ideas: People are rational; people respond to economic incentives; and optimal decisions are made at the margin.

Whether your goal is to buy a smartwatch or find a part-time job, you will interact with other people in *markets*. A **market** is a group of buyers and sellers of a good or service and the institution or arrangement by which they come together to trade. Examples of markets are the markets for smartwatches, houses, haircuts, stocks and bonds, and labor. Most of economics involves analyzing how people make choices and interact in markets. Here are the three important ideas about markets that we'll return to frequently:

**1.** People are rational.

1.1

- **2.** People respond to economic incentives.
- **3.** Optimal decisions are made at the margin.

**Scarcity** A situation in which unlimited wants exceed the limited resources available to fulfill those wants.

**Economics** The study of the choices people make to attain their goals, given their scarce resources.

**Economic model** A simplified version of reality used to analyze real-world economic situations.

**Market** A group of buyers and sellers of a good or service and the institution or arrangement by which they come together to trade.

#### **People Are Rational**

Economists generally assume that people are rational. This assumption does *not* mean that economists believe everyone knows everything or always makes the "best" decision. It means that economists assume that consumers and firms use all available information as they act to achieve their goals. Rational individuals weigh the benefits and costs of each action, and they choose an action only if the benefits outweigh the costs. For example, if Apple charges a price of \$349 for the basic model of its smartwatch, economists assume that the managers at Apple have estimated that this price will earn the company the most profit. Even though the managers may be wrong—maybe a price of \$325 or \$375 would be more profitable—economists assume that the managers at Apple have acted rationally, on the basis of the information available to them, in choosing the price of \$349. Although not everyone behaves rationally all the time, the assumption of rational behavior is very useful in explaining most of the choices that people make.

#### People Respond to Economic Incentives

Human beings act from a variety of motives, including envy, compassion, and religious belief. While not ignoring other motives, economists emphasize that consumers and firms consistently respond to *economic incentives*. This point may seem obvious, but it is often overlooked. For example, according to an article in the *Wall Street Journal*, the FBI couldn't understand why banks were not taking steps to improve security in the face of an increase in robberies: "FBI officials suggest that banks place uniformed, armed guards outside their doors and install bullet-resistant plastic, known as a 'bandit barrier,' in front of teller windows." FBI officials were surprised that few banks took their advice. But the article also reported that installing bullet-resistant plastic costs \$10,000 to \$20,000, and a well-trained security guard receives \$50,000 per year in salary and benefits. The average loss in a bank robbery is only about \$1,200. The economic incentive to banks is clear: It is less costly to put up with bank robberies than to take additional security measures. FBI agents may be surprised by how banks respond to the threat of robberies—but economists are not.

In each chapter, the *Making the Connection* feature discusses a news story or another application related to the chapter material. Read this *Making the Connection* for a discussion of whether people respond to economic incentives even when deciding how much to eat and how much to exercise. MyEconLab Concept Check

#### Making the Connection MyEconLab Video

#### Does Health Insurance Give People an Incentive to Become Obese?

Obesity is a significant health problem in the United States. Body mass index (BMI) is a measurement of a person's

weight relative to the person's height. The U.S. Centers for Disease Control and Prevention (CDC) defines *obesity* for an adult as having a body mass index (BMI) of 30 or greater. For example, a 5'4" adult with a BMI of 30 is 30 pounds overweight. Obesity is a factor in a variety of diseases, including heart disease, stroke, diabetes, and hypertension.

The two maps on the next page show the dramatic increase in obesity between 1994 and 2013. In 1994, in a majority of states, only between 10 percent and 14 percent of the adult population was obese, and in no state was more than 20 percent of the adult population obese. By 2013, in every state, at least 20 percent of the adult population was obese, and in 43 states, at least 25 percent of the adult population was obese.

Many people who suffer from obesity have underlying medical conditions. For these people, obesity is a medical problem that they cannot control. The fact that obesity has increased, though, indicates that for some people obesity is the result of